

DIFFERENTIATED SERVICE DELIVERY FOR HIV IN GHANA

An Operational Manual



CONTENTS

Acknowledgements	iii
Foreword	٧
Abbreviations	vii
How to use this book	viii
Chapter 1: Introduction to differentiated service delivery for HIV	1
Chapter 2: Summary of recommendations for differentiated service delivery for HIV in Ghana	9
Chapter 3: Differentiated HIV testing services	17
3.1 The building blocks of HTS services for the general adult population	18
3.2 Partner notification and index client testing	22
3.3 Differentiated HTS for men	25
3.4 Linkage to ART services	26
Chapter 4: Differentiated ART delivery	27
4.1 Decentralization of ART delivery	28
4.2 Differentiated ART initiation	30
4.3 Follow-up schedule on ART	33
4.4 Differentiated ART delivery for stable adult clients	35
4.5 Standard operating procedures (SOPs) for tracing clients with missed appointments	53

Chapter 5: Differentiated service delivery for HIV in specifc populations	55
5.1 Differentiated service delivery for HIV in children and adolescents	56
5.2 Differentiated service delivery for HIV in pregnant and breastfeeding women	67
5.3 Differentiated service delivery for HIV in key populations	69
Chapter 6: Differentiated ART delivery for clients with high viral load	73
Chapter 7: Differentiated ART delivery for clients with co-infections and co-morbidities	83
Appendices	87
Appendix 1: Questionnaire for baseline assessment of differentiated service delivery for HIV	88
Appendix 2: M&E tools for differentiated ART delivery for stable adults	91
Appendix 3: Counselling guidance for choosing a differentiated ART refill option	93
Appendix 4: Key messages on viral load	95
Appendix 5: High viral load summary form	97
Appendix 6: Session guides for high viral load enhanced adherence counselling	98

Acknowledgements

The Ghana Health Services National AIDS/STI Control Programme (NACP) wishes to thank our development partners, led by WHO, for the technical and funding assistance for the development of this operational manual for differentiated service delivery for HIV in Ghana. Its utilization will facilitate the process for improved access to HIV services by all clients, particularly PLHIV, to whom we pay tribute for the partnership in the fight against HIV and AIDS. Special gratitude goes to all the assiduous healthcare providers whose selfless efforts across the cascade of care have enabled us to realize the successes achieved so far in antiretroviral therapy delivery and the comprehensive package of prevention, treatment, care and support services for PLHIV in Ghana.

We are grateful to Dr Helen Bygrave, the consultant who led the development of this guideline, and the Director General, Director of Public Health, and other divisional, regional, district and facility directors of the Ghana Health Service/Ministry of Health for their leadership and support.

We extend our heartfelt thanks to our colleagues, partners and stakeholders who took time from their busy schedules to validate this manual:

Dr Harriet Manu - 37 Military Hospital;

Dennis Bandoh – Ashanti Regional Health Directorate;

Omari Yeboah Jnr Atua – Government Hospital, Eastern Region;

Bakuri Sylvanus Adams and Addo Anthony – Brong Ahafo Regional Health Directorate:

Anna Hayfron-Benjamin - Cape Coast Teaching Hospital;

Silas Quaye, Dan Baden, Frank Amoyaw and Bernard Nkrumah – CDC;

Georgina A. Yvonne Graham-Hayfron and Edward Nii Laryea Odamtten – Central Regional Health Directorate;

Dr Emmanuel Amoah – Eastern Regional Health Directorate;

Dr Samuel Aidoo - Effia Nkwanta Regional Hospital;

Thando Ngomane and Dr Kwame Essah – EQUIP;

Dr Edward Antwi – Family Health Division, GHS;

Rita Afriyie and Joyce O. Appiah – Ghana AIDS Commission;

Dr. Samuel Otu-Nyarko, and Matilda Nyampong – Ghana Police Service:

Dr Linda Vanotoo and Comfort Kwegyir-Aggrey – Greater Accra Regional Health Directorate;

Mercy Acquah-Hayford – Greater Accra Regional Hospital;

Patricia Porekuu – Hope For Future Generations;

Oksana Debrah – Institutional Care Division, GHS;

Dr Henry Nagai – John Snow International, Care Continuum;

Dr Anthony Enimil – KNUST/KATH;

Dr Ruth Owusu and Prof Sampson Antwi – Komfo Anokye Teaching Hospital

Obedia A. Seaneke, Elaine D. Awumee and Raymond Tetteh – Korle Bu Teaching Hospital;

Dr Stephen Ayisi Addo, Ekow Wiah, Kwadwo Koduah Owusu, Doris Awudi, Mustapha A. Hamidu, Dr Nyonuku, Akosua Baddoo, James Saakwa-Mante, Marijanatu Abdulai, George Gyasi Poku, Winifred Armah-Attoh, Caroline Adonadaga and Kenneth Ayeh Danso – National AIDS/STI Control Programme;

Dr Evelyn Yayra Bonney – Noguchi Memorial Institute For Medical Research;

Yakubu Toyibu - Northern Regional Health Directorate;

Dr Felix K. Frempong - Odorna Clinic;

Dzifa Awunyo-Akaba – PEPFAR;

Dr Isaac Abban – Princess Marie Louis Children's Hospital;

Prof Kwasi Torpey and Dr. Priscilla Nortey – University of Ghana, School of Public Health:

Dr Dorcas Obiri-Yeboah – University Of Cape Coast School Of Medical Sciences;

Alhassan Sualisu Halsung – Upper East Regional Health Directorate;

Felix Namare Berewono – Upper West Regional Health Directorate;

Nadia Tagoe and Dr Nabil Alsouf – USAID;

Ilana Lapidos-Salaiz – USAID/DC;

Appiah Eric Quaye and Courage Botchway – Volta Regional Health Directorate;

Dr Patrick Bampoh – Walewale Hospital;

Nana Adjoa A. Nortei-Adu – West Africa AIDS Foundation;

Lawrence Obeng Asomaning – West African Programme To Combat AIDS And STIs;

Dr Felicia Owusu-Antwi - WHO.

Dr S Ayisi Addo

Programme Manager - National AIDS/STI Control Programme

Foreword

Ghana has made significant progress in the fight against HIV and AIDS. At the end of 2015, an estimated 272 092 people were living with HIV and 81 987 of them were receiving antiretroviral therapy (ART). In 2016, the National AIDS/STI Control Programme (NACP) adopted the new World Health Organization (WHO) recommendations to treat all people living with HIV with ART, regardless of immune status or clinical stage. The adoption of this recommendation sits alongside the ambitious 90-90-90 targets to ensure that 90% of people living with HIV (PLHIV) know their status, 90% of people who know their status are on ART, and 90% of those on treatment are virologically suppressed.

To achieve these targets, Ghana's national strategic plan (2016-2020) has set the goal of testing approximately 13 million people by 2020 and of increasing ART coverage from the current 35% to 90% by treating 229 920 people with ART.

To achieve these targets, current programmatic approaches will have to be adapted. The Guidelines for Antiretroviral Therapy in Ghana (2016) describe the "What" of ART delivery, outlining the threshold and ART regimen that should be used and how clients on ART should be monitored. This manual is aimed at outlining the "How" of HIV care and describes how services may be differentiated according to clients' clinical requirements and according to the specifc populations' needs (for example, pregnant or breastfeeding women, children and adolescents, and key populations).

Differentiated service delivery describes how services may be adapted to reflect the clients' needs and preferences, as well as reduce the burden of care for healthcare workers. Such adaptations may be made across the cascade of HIV care from testing to virological suppression, including the adaptation of services to specifc populations. The NACP has endorsed the models of service delivery described in this manual; however, the choice of model in any given district will ultimately be decided after analysis of local data and an assessment of challenges being faced by both healthcare workers and clients.

It is my wish to encourage healthcare workers and patients to work together to achieve the 90-90-90 goals and to further learn from adapting our HIV services in Ghang-to provide quality, client-centred care that enhances the lives of those living with HIV while continuing to impact on the control of the epidemic.

Dr Anthony Nsiah-A

Director General, Ghana Health Service

Abbreviations

ANC	Antenatal care	MSM	Men who have sex with men	
ART	Antiretroviral therapy	NACP	National AIDS/STI Control	
ARV	Antiretroviral		Programme	
AZT	Zidovudine	NCD	Non-communicable disease	
CHPS	Community-based Health Planning and Services	OI	Opportunistic infection	
		OPD	Outpatient department	
CSO	organization	PI	Protease inhibitor	
СТХ		PITC	Provider-initiated testing and counselling	
		DI LIN/		
EAC	Enhanced Adherence Counselling	PLHIV	People living with HIV	
EFZ	Efavirenz	PMTCT Prevention of mother-to-child transmission		
EID	Early infant diagnosis	PNC	Post Natal Care	
EPI	Expanded Programme on Immunisation	PWID	People who inject drugs	
		SOPs	Standard operating procedures	
FSW	Female sex worker	SRH	Sexual and reproductive health	
HCW	Health care worker	STI	Sexually transmitted infection	
HIVST	HIV self-testing	ТВ	Tuberculosis	
HTS	HIV testing services	TDF	Tenofovir	
IPD	Inpatient department	UNAIDS Joint United Nations		
KPs	Key populations		Programme on HIV and AIDS	
LTFU	Lost to follow up	VL	Viral load	
M&E	Monitoring and evaluation	WHO	World Health Organization	
МСН	Maternal and child health			

How to use this book

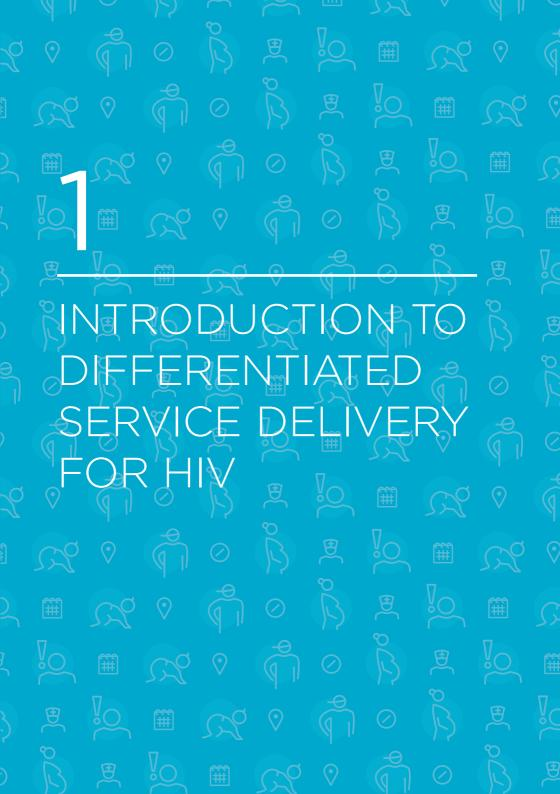
The content of this manual follows the flow of the HIV care and treatment cascade from HIV testing through to viral load monitoring of a client on ART.

Throughout the manual the following icons will be used to signpost the reader to important issues for implementation or considerations for specifc populations.





Important information



In 2016, the Joint United Nations Programme on HIV and AIDS (UNAIDS) reported that 53% of all people living with HIV (36.9 million) were receiving antiretroviral therapy (ART) worldwide. Under the global coordination of UNAIDS and the World Health Organization (WHO), further ambitious targets have been set. By 2020, 90% of all people living with HIV (PLHIV) should know their HIV status, 90% of all people diagnosed with HIV infection will receive antiretroviral therapy, and 90% of all people receiving antiretroviral therapy should achieve virological suppression. In 2015, WHO also recommended the "treat all" policy, where all clients diagnosed with HIV are eligible for ART regardless of CD4 count or clinical stage.

Ghana, under the direction of the National AIDS/STI Control Programme (NACP) and the Ghana AIDS Commission, has embraced these international targets within its national strategic plan for 2016-2020. Ambitious targets have been set for testing, ART coverage, access to viral load testing and levels of virological suppression. Targets set for 2020 demand that three times as many people are tested for HIV and three times as many clients are initiated on ART compared with the achievements documented in the 2015 NACP national report. In order to achieve these ambitious goals, in a context where healthcare workers are overburdened and clients face fnancial and practical barriers to access care, including high levels of stigma, the current approach to HIV service delivery will have to be adapted.

Differentiated service delivery is a client-centred approach to address these challenges by adapting services to the needs of clients while reducing the burden on the health system. The principles of diferentiated service delivery may be applied across the cascade from testing through to ART initiation, long-term ART delivery and achieving virological suppression. Differentiated service delivery is also not just for stable adult clients. Service delivery should be adapted for clients with advanced HIV disease both at ART initiation, where there is evidence of treatment failure on ART and for specifc populations.

To define the characteristics of the client for whom services are being differentiated, three elements should be considered:

- The contextual setting
- The clinical characteristics
- The specific population.

The contextual setting of the client will have a strong influence on how services are adapted. Differences in HIV prevalence geographically and in resourcing constraints will influence the priority given to certain interventions. Likewise, implementation experience shows that some models of care may be more acceptable in urban than in rural settings.

Regarding clinical characteristics, WHO defines four subgroups of clients:

- Individuals presenting or returning to care with advanced HIV disease (WHO Stage 3 or 4 disease and/or CD4 <200 cells/mm³). Such individuals may or may not have had previous ART exposure
- Individuals presenting or returning to care when clinically well (absence of WHO Stage 3 or 4 disease and CD4 >200 cells/mm³). Such individuals may or may not have had previous ART exposure
- Individuals who are clinically stable on ART (see section 4.4 and 5.1.3 for Ghana's defnition of clinical stability on ART for adults and children)
- Individuals receiving an ART regimen that is failing.

In addition to these categories, the presence of a co-infection (TB and hepatitis B or C) or other co-morbidity (diabetes and hypertension) may also alter how services will be delivered in both outpatient and inpatient settings.

The specific populations commonly considered when differentiating HIV services include:



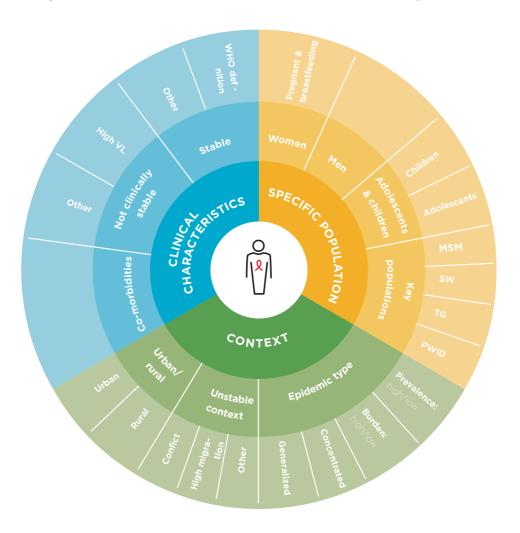


adolescents



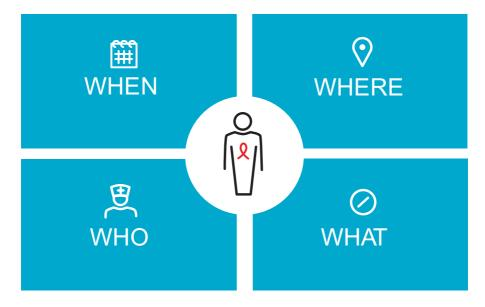
Figure 1 summarizes these elements that guide for whom HIV testing and ART services are diferentiated.

Figure 1: The three elements of differentiated service delivery



Once the elements have been selected, a model of testing, initiation or ART delivery can be built using the building blocks of When, Where, Who (which cadre of healthcare worker) and What is provided, as part of a tailored service delivery model (Figure 2).

Figure 2: The building blocks of differentiated service delivery



- The aim of this manual is to outline options for differentiated service delivery across the HIV care and treatment cascade that have been endorsed by NACP.
- The selection of strategies for implementation should be guided by a local situation analysis of data and assessment of healthcare worker and client experiences of HIV services.
- Diferentiated service delivery models should be implemented to address specific challenges and prioritized to address the gaps in meeting the 90-90-90 targets.

A questionnaire to guide this assessment at site level can be found in Appendix 1. Figure 3 outlines the steps in this decision-making process for the implementation of differentiated service delivery.

Figure 3: Decision-making process for differentiated service delivery

STEP 1

- Use the questionnaire in Appendix 1 to guide your assessment.
- Assess facility routine monitoring and evaluation data and clinic workload.
- If possible, disaggregated data by age and specific population.
- Assess challenges being faced by your healthcare workers (HCWs).
- Assess challenges being faced by clients in your health facilities.
- Assess activities of civil society organizations (CSOs).

STEP 2

- What are the challenges faced by most of the facilities in your district?
- What are the challenges specific to selected facilities or specific populations?

STEP 3

Decision-making process for differentiated service delivery

- Define which specific population will benefit from differentiated service delivery models for HIV testing or ART delivery.
- If there are several service delivery models identified, which should be implemented immediately and which in the medium or longer term?

STEP 4

Design a differentiated service delivery mode

For testing, ask:

- Where and how is PITC ofered at the facility?
- Is index client testing and partner notification performed?
- Is targeted community testing for specific populations performed?

For ART delivery, ask:

- Is the maximum refill being ofered?
- Could ART be offered on additional days of the week?

Design the service delivery model for testing or ART delivery using the building blocks.

HIV testing services:



ART service delivery models:



STEP 5

Implement and monitor

- Implement the differentiated service delivery model for HIV testing or ART delivery.
- · Monitor and evaluate the model's impact.
- Consider further adaptation of the service delivery model to address any ongoing identifed challenges.

2

SUMMARY OF RECOMMENDATIONS FOR DIFFERENTIATED SERVICE DELIVERY FOR HIV IN GHANA

Where are HIV testing and ART services provided?

HIV testing and ART services will be decentralized in a phased approach to all hospitals, health centres and Community-based Health Planning and Services (CHPS) sites in Ghana. The process of decentralization is further considered in Section 4.1.

As a priority, all sites should provide HIV testing services.

Who provides HIV testing and ART services?

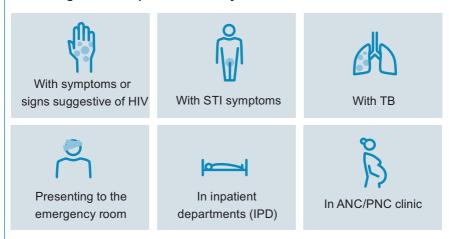
A task-sharing policy has been adopted, supporting the role of nurses in the provision of ART care and specific roles for lay workers. For details of which healthcare worker can provide HIV testing and treatment services throughout this document, please refer to the Ghana Health Service Operational Policy and Implementation Guidelines on Task Sharing (2017).

Table 1: Diferentiated HIV testing services (see Chapter 3)

General adult population

Provider-initiated testing and counselling (PITC) should be offered in **all health facilities**, including CHPS sites, during government-defined opening hours. This should include **overnight and weekends** for facilities providing maternity and inpatient care.

HIV testing should be prioritised in any client:



- HIV testing should be offered in outpatient departments (OPDs) and specialist clinics and at the laboratory.
- Index client testing and partner notifications a priority high-yield HIV testing strategy. This should be performed at the facility and in the community (see page 22–23).
- Targeted (specific population-based) community-based outreach testing, for example, for key populations and men, should be planned quarterly within all districts.

HIV self-testing (HIVST) will be phased in to support index client and key population HIV testing services.

Special considerations for children and adolescents



- The "mature minor" and "best interests of the child" principles must be applied when considering HIV testing services (HTS) for children and adolescents.
- All children born to HIV-positive mothers must be offered HTS (PMTCT programme; index client testing).
- Opt-out PITC should be offered to all children presenting to the emergency room, IPD or malnutrition services.
- PITC should be offered to all children attending the under-5 clinic.
- Children and adolescents older than 5 years attending OPD should be prioritized for testing using the screening questions (shown on page 57).

Special considerations for key populations



- Timing of community-based HTS for key populations should be adapted to their needs.
- Peers should be engaged for mobilization and testing.
- HIVST will be phased in to support the scale up of HTS in key populations.

Table 2: Linkage to HIV care (see Chapter 3)

- All HIV-positive clients testing positive at a facility should be escorted (with their consent) to the point for ART registration and clinical assessment.
- This should ideally be done by the HCW who has performed the test or by a lay worker (Model of Hope).
- All clients who have tested HIV positive in the community should be linked, with their consent, with a community health nurse or other community-based lay worker.
- The person who has performed community testing should link the client to their ART site of choice and, after one month, follow up to ensure that linkage has occurred.
- If not linked, tracing should be performed by the community-based HCW.

Table 3: Differentiated ART initiation (see Chapter 4 and 5)

All clients

- All approved ART and PMTCT sites should offer ART initiation.
- All clients should aim to be initiated within 7 days of diagnosis unless there is a clear clinical or psychosocial contraindication.
- All clients should be offered the option of same-day initiation. This must include an assessment of both clinical and psychosocial readiness.
- ART preparation should assess clinical and psychological readiness following the steps outlined in the Guidelines for Antiretroviral Therapy in Ghana (2017).
- ART initiation should be differentiated to determine whether the client is identified as having early or advanced HIV disease (Stage 3 or 4 and/or CD4 <200 cells/mm³) (Page 30).
- Performance of any routine baseline laboratory investigation should not delay initiation of ART if the client is otherwise clinically and psychologically ready to initiate ART. 'Baseline' means tests done in the early stages of ART initiation and not only tests done prior to initiation where clinically indicated.
- CD4 may be performed, if available, at baseline to determine whether the client has early or advanced HIV disease.
- Other baseline investigations should be performed as clinically indicated.

Special considerations for pregnant and breastfeeding women



Pregnant and breastfeeding women should be encouraged to initiate ART on the same day as diagnosis of HIV to prevent transmission to their infant.

Special considerations for children and adolescents



Same-day initiation or initiation within 7 days should also be offered to children and adolescents. However, it must be ensured that the caretaker(s) has enough knowledge to provide ART to the child.

Table 4: Differentiated ART delivery for stable clients (see Chapter 4 and 5)

Defnition of stable client (see page 34 and 59) All stable clients will have a clinical review every 6 months All stable clients should have a 3-month refill ensured

General population

Clients should receive ART at the facility of their choice.

ART follow up will be offered through the following options:

- Individual facility-based fast-track refill
- Group facility-based ART refill
- Health centre/CHPS/drop-in centre/community pharmacy refill

Special considerations for children and adolescents (see Section 5.1.3)



- Children aged 0-2 years should be reviewed monthly. Mother and child should be seen in maternal and child health (MCH) settings in a family approach.
- Children aged 2-5 years should be reviewed 3 monthly. Mother and child should be seen in MCH in a family approach.
- Children older than 5 years should be reviewed in OPD or ART clinic, 3 monthly until fully disclosed and on adult doses.
- For children over 5 years who are clinically stable, on adult doses and fully disclosed, clinical review may be 6 monthly with 3-monthly ART refills.
- Book mothers and their children on the same-day "family" approach.
- Offer group refill options for mothers and young children and adolescents.
- In particular, adolescents and young adults may benefit from a group refill strategy.
- Engage adolescent and young adult peers to facilitate group refill strategies.

Special considerations for pregnant and breastfeeding women (see Section 5.2.3)



- PMTCT/ART and sexual and reproductive health (SRH) services should be integrated antenatally, at delivery and postnatally (same day, same clinic and same healthcare worker).
- Mother and exposed infant should be seen on the same day in the MCH "family approach".
- Newly diagnosed women initiated on ART should be reviewed at 2 weeks and then monthly until the exposed baby is 6 months, and then 3 monthly.
- Women already on ART may choose to receive ART in MCH or through their existing refll model of choice. They must, however, attend for the additional ANC and exposed baby follow up.

Special considerations for key populations (see Section 5.3.2)

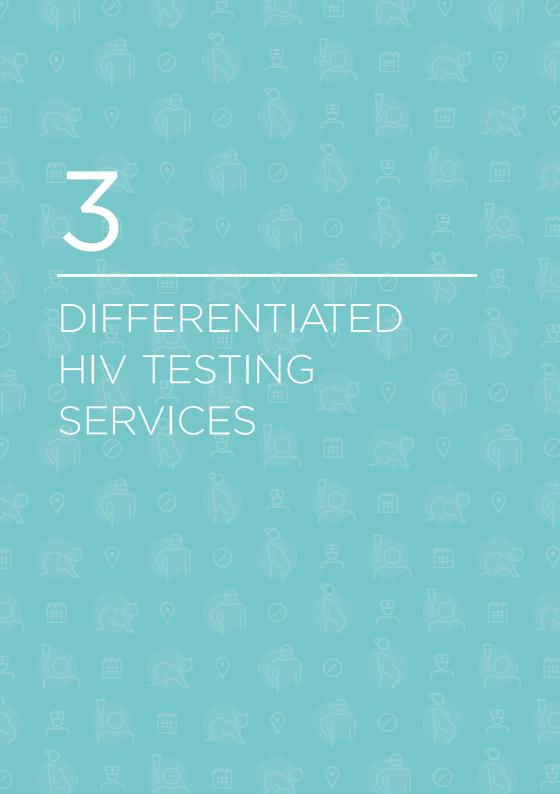


- An integrated package of medical care should be tailored to the specific needs
 of the key population.
- Services for key populations should be integrated into existing services.
- Healthcare workers should provide the integrated package of services in a nonjudgemental manner.
- If feasible, specific times for clinics for key populations' services may be allocated.
- Peers should be engaged to support adherence and defaulter tracing activities.
- Clients who are stable should be offered the same refill options as the general population.
- Clients within a key population may choose to form their own group refill option.
- Drop-in centres for key populations may also serve as refill sites.

Table 5: Differentiated ART delivery for clients with high viral load

All clients

- Viral load should be taken at 6 and 12 months on ART and annually thereafter.
- Follow national guidelines for management of clients with VL >1 000 copies/ml.
- Clients on ART presenting with VL >1 000 copies/ml and advanced HIV disease (WHO Stage 3 or 4 and/or CD4 <200 cells/mm3) should be assessed urgently and an expedited switch to second line therapy considered based on clinical assessment and likelihood of resistance.
- Flagging systems should be in place to identify who needs a VL taken and who has a VL >1 000 copies/ml.
- Clinics should offer enhanced adherence counselling.
- Where a site does not have a trained clinician to switch, remote decision support should be utilized.
- The decision to switch to second line should take no longer than 2 weeks from the receipt of the second high viral load >1 000 copies/ml.
- Patients on second-line ART who have a VL <1 000 copies/ml should be offered refll options for stable clients.



In 2015, 955 674 people in Ghana were tested for HIV. To reach the first "90", a target of testing 13 million people by 2020 has been set within the Ghana national strategic plan. Currently, the majority (73%) of tests performed are on pregnant women in antenatal care (ANC), where HIV testing has been fully integrated. In 2015, only 11% of tests were performed on men.

In addition to improving access to HIV testing, differentiated testing models should be prioritized to identify those people living with HIV who do not yet know their status in order to appropriately link them to HIV services. Hence, identifying high-yield testing strategies for the general population and supporting testing in specifc populations with high HIV prevalence (female sex workers and men who have sex with men) should be prioritized.

For the general population, high-yield strategies that should be prioritized include:

- Facility-based provider-initiated testing and counselling (PITC). All clients
 presenting with sexually transmitted infection (STIs), TB and clients presenting
 with symptoms and signs of HIV should be tested with priority.
- Index client testing both at facility and community.

3.1 The building blocks of HTS services for the general adult population

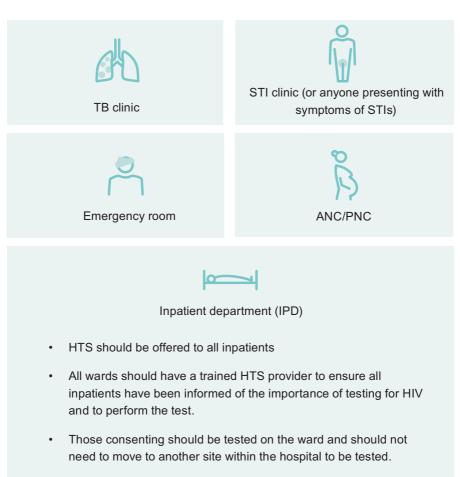
3.1.1 Where should HTS services be offered?

Facility-based HIV testing services

Facility-based testing services are a priority strategy to reach the general population. All health facilities in Ghana, including Community-based Health Planning and Services (CHPS) sites, should offer HIV testing services.

The following clients should all be offered HTS:

- Any client voluntarily attending the health facility for HIV testing should be provided with the service directly.
- All clients presenting to any service with signs or symptoms of HIV should be offered HTS.
- For clients attending for another health reason, PITC should be prioritized in the following entry points for both adults and children, regardless of whether there are signs or symptoms suggestive of HIV:



For all other clients attending OPD, specialist clinics and the laboratory, HTS should be promoted by:

- · Explaining the benefits of HIV testing
- Directing clients who choose to be tested to the appropriate HCW, who is trained to perform HTS, or to the laboratory.

Community-based HIV testing services

Generalized community-based HIV testing campaigns are low yield and hence may not be cost effective in a lower-prevalence setting. Community-based testing activities should be targeted at:

- Men (see Section 3.3)
- Key populations (female sex workers, MSM, PWID) (see Section 5.3.1 on differentiated HTS for specific populations)
- Testing partners and children of an identified index client (see SOPs on Page 22–23 for index client testing).

3.1.2 Who provides HTS?

All cadres, including lay workers, may perform HIV rapid testing (refer to the Ghana Health Service Guidelines on Task Sharing) if they have received the approved training. Laboratory services at the district hospital must ensure that quality assurance mechanisms are in place for all healthcare workers and lay cadres performing HIV testing.

HIV self-testing, where the client performs the test themselves, is being introduced in a phased approach. Self-testing may have a role in the testing and re-testing of high-risk key populations and in performing index client testing. HIV self-testing may be implemented using a range of strategies:

- · Distribution: from the facility or in the community
- Testing: supervised, semi-supervised or unsupervised.

3.1.3 When is HTS provided?

All sites should provide HTS during working hours.

Any sites providing maternity or IPD services should have a staf member who is trained to perform HTS 24 hours a day.

3.1.4 **What** services are provided during HTS?

For clients older than 18 months old, HIV rapid testing is performed following the national testing algorithm. For children younger than 18 months old, the early infant diagnosis (EID) algorithm should be followed.

In community-based testing (including community-based index client testing), an integrated approach to HTS should be taken. During community testing, the following health screening activities may be offered:

- Screening for malnutrition
- BP check
- Glucose check
- TB screening
- STI screening
- HIV testing.

3.2 Partner notification and index client testing

WHO strongly recommends testing the partners and children of a known HIV-positive client, and this is a priority in low-prevalence settings. Partner notification is a voluntary process where a trained healthcare worker asks people diagnosed with HIV about their sexual partners and, if the client agrees, offers these partners HTS. Partner notification may be passive or assisted. In addition, any child of an HIV-positive client should also be offered HIV testing.

Passive notifcation when HIV-positive clients are encouraged by a trained healthcare worker to disclose their status to their sexual or drug injecting partners by themselves and to suggest HTS to the partner.

Assisted partnenotifcation is when a consenting HIV-positive client is assisted by a trained healthcare worker to disclose their status or to anonymously notify their sexual partners. The provider then offers HTS to these partners. Assisted partner notification is done using contract referral, provider referral or dual referral.

- Contract referral: The client makes a contract with a trained healthcare worker
 and agrees to disclose their status by themselves and to refer their partner to HTS
 within a specific time. If the partner does not access HTS, the healthcare worker
 will contact the partner directly to offer HTS.
- Provider referral is when, with the consent of the HIV-positive client, a trained healthcare worker confidentially contacts the person's partner directly and offers the partner voluntary HTS.
- Dual referral is when a trained healthcare worker accompanies and provides support to the HIV-positive client when they disclose their status and may then provide HTS to the partner.

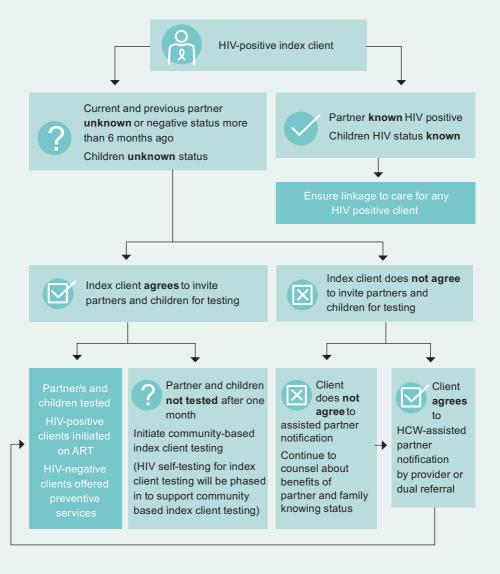
Capacity building to support HCWs to perform index client testing and partner notification will be integrated into the HCW HIV training package.

STANDARD OPERATING PROCEDURE FOR PARTNER NOTIFICATION AND INDEX CLIENT TESTING IN GHANA

- 1. All clients, when tested HIV positive, should be advised to invite the following people for HTS:
 - Their current and previous sexual partners if their status is unknown or they have not been tested within the past six months
 - · Their children of any age if their status is unknown
 - Other close household contacts.
- Information on the status of partners and family members should be recorded in the client care booklet.
- Where the client agrees to notify and invite their current partner, previous partners and children to attend, they should be given one month to attend for HTS.
- 4. Where the client does not agree to notify the current partner or previous partners, the healthcare worker should offer to perform assisted anonymous or dual notification of the partner.
- 5. If the client has agreed to invite their partners and children for HTS, and they have not attended after one month, community-based index client testing should be offered. With the client's consent, the community health nurse or community volunteer who is trained to test should be informed of the index family to be tested. Facilities should establish links with their local CSOs to support community-based testing.
- HIV testing should be offered at home or in an agreed community location by the community health nurse or community volunteer as part of an integrated health screen, including screening for malnutrition, hypertension, diabetes, TB, STIs and HIV.
- The person performing the test should then ensure linkage to ART services for any client who tests HIV positive.

8. In the future, HIV self-test kits may also be provided to the index client at the facility so that they can perform the HIV test for their partner and children at home. With the client's consent, their community health nurse should follow up the outcome of the test during a routine home visit and ensure linkage of any HIV-positive client to the facility.

Figure 4: Algorithm for partner notification and index case testing



3.3 Differentiated HTS for men

To reach men, community-based workplace testing should be considered. HIV testing within military services and private firms, such as security services, should be integrated within the district's community testing strategy. Other hotspots for testing men during outreach may include tro tro stations and testing of male partners at bars during moonlight activities for female sex workers (FSW).

WHEN

During working hours, as agreed with employers

Integrate within any routine medical performed or run annual screening campaign at workplace

During evening activities linked with key population HTS services

WHERE

Workplace testing (military, security frms, etc.)

Hotspots (e.g., tro tro stations, bars)

WHO

Mobilization: health personel within the workplace

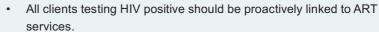
In community: where feasible, a male HIV-positive client

Testing: any trained healthcare worker

WHAT

Aim to offer as part of an integrated health screening package with nutrition, BP, diabetes, TB, STI and HIV screening

3.4 Linkage to ART services





- The person performing the HIV test should ensure that the client is linked to ART services.
- With the client's consent, their contact details should be documented in the HTS register and the client's chosen ART site recorded.



 In large facilities, linkage may require escorting the client to be registered in the clinic where ART services are offered.



 For clients identified as HIV positive when they are inpatients, ART should be initiated in the ward (unless delayed initiation is indicated due to clinical reasons, such as treatment of cryptococcal meningitis) and a clear referral plan made with the client's preferred ART site.



 Where the client has been tested in the community, the healthcare worker or lay cadre performing HIV testing should discuss options for ART sites and the client should, with their consent, be linked to a healthcare worker or volunteer (for example, model of hope) from their community.



- Clients who tested HIV positive in the previous month should be followed up to ensure that they have linked to care either through cross-reference in the ART register or by contacting the client by phone.
- If the client has not linked to care, they should be provided with further counselling if reached by phone.
- Where they are not contactable by phone, the community health nurse or model of hope volunteer should schedule a home visit as part of routine health promotion activities to encourage the client to access services.



4.1: Decentralization of ART delivery



Decentralization of ART delivery has been shown to improve retention in care and is strongly recommended by WHO.

Decentralization of ART delivery can reduce the burden/cost to the health system and reduce the burden of transport costs for the client.

In Ghana, district HIV focal points, in collaboration with NACP leadership, should undergo an assessment to determine the need for additional approved ART sites in their district (all sites should offer HTS).

Where it is decided that a site (including CHPS sites) should not yet become an approved ART site, the health centre, CHPS, drop in centre or community pharmacy refill option (see page 37) may still be offered to clients from these sites.

Patients should be informed about facilities close to them, but the patient retains the choice of where to receive their ART services.

At the end of 2016, there were 245 certified ART sites in Ghana, the majority of them in district hospitals. In addition, a further 2 748 sites provide prevention of mother-to-child transmission (PMTCT) services to HIV-positive pregnant and breastfeeding women. Once discharged from PMTCT services (when the baby is 18 months old), these women are then referred to their nearest ART site.

Decentralization of ART care, taking services closer to people's homes, has been shown to improve retention on ART. By decentralizing to lower-level facilities, the health system avoids overcrowding of centralized sites and reduces the burden of travel time and costs for the clients.

As part of the strategy to reach the second "90" target, the NACP plans to decentralize ART initiation and treatment to all health facilities with an initial 400 PMTCT sites identified for conversion to ART sites. To prioritize which sites should

become ART sites first, districts should analyse their local data. To be classified as an ART centre (providing initiation and follow up of adult, paediatric and PMTCT services), the site must be assessed using the accreditation for antiretroviral therapy in Ghana, national guidelines and site assessment Ghana Health Service document (2006). In addition, where sites are not chosen to become formal ART sites, patients opting for the health centre and CHPS refill option (see page 38) may, once classified as stable, receive their refills at their nearest site through this option.

At all times, the patient should remain with the choice of which facility they would like to visit to receive ART, allowing those clients who wish to access ART at a site nearer their workplace or choose a site away from their community to overcome issues of stigma to do so.

As decentralized ART sites are approved and additional health centre and CHPS refill sites set up, clients already on ART at existing centralized sites should be offered the choice to transfer to a facility closer to their home or work. New clients should be encouraged to access ART at their nearest ART facility, but should always be offered a choice.

Phased approach to decentralization

Note: Selection of regions and sites to prioritize for further decentralization of HIV care will be guided by an assessment of local data.

Phase 1:

Ofer ART clients a referral to an existing ART site closer to their home.

Phase 2:

- Approve existing PMTCT sites as ART sites based on a demand analysis.
- · Establish health centre and CHPS refill sites based on a demand analysis.

Phase 3:

Approval of non-PMTCT sites as new ART sites based on a demand analysis.

This phased approach to decentralization may be introduced alongside the introduction of refill options for stable clients, as outlined in Section 4.4.

4.2 Differentiated ART initiation



For all clients (including those initiating ART after a period of treatment interruption), assessment of both clinical and psychosocial readiness should be made before initiating ART.

Timing of ART initiation

- Unless there is a clinical indication for delaying ART (such as treatment of TB or cryptococcal meningitis), all clients should aim to be initiated within seven days from diagnosis, providing the necessary counselling support.
- Where assessed as both clinically and psychosocially ready, ART may be offered on the same day as diagnosis. Ongoing treatment literacy counselling should be offered at subsequent visits.

Laboratory investigation

- Performance of any routine baseline laboratory investigation should not delay initiation of ART if the client is otherwise clinically and psychologically ready to initiate ART.
- 'Baseline' means tests done in the early stages of ART initiation and not only tests done prior to initiation
- · Where clinically indicated:
 - CD4 may be performed, if available, at baseline to determine whether the client has early or advanced HIV disease.
 - Other baseline investigations should be performed as clinically indicated.
 - Where there is no immediate clinical indication, baseline laboratory tests (as defined in the Guidelines for Antiretroviral Therapy in Ghana 2017) may be performed after initiation.

For clients with advanced HIV disease (WHO Stage 3 or 4 and/or CD4 <200 cells/mm³), an additional package of interventions should be offered at initiation (Page 31).

Involvement of a treatment supporter is encouraged, but is not compulsory for ART to be initiated.

The preparatory steps for ART initiation (clinical assessment, baseline investigations counselling preparation) are described in the Guidelines for Antiretroviral Therapy in Ghana.

ART initiation can be differentiated according to the following categories of client:

- ART initiation for individuals presenting to care when clinically well (Stage 1 and 2 and CD4 >200 cells/mm3)
- ART initiation for individuals presenting to care with advanced HIV disease (Stage 3 or 4 and/or CD4 <200 cells/mm3)

For all clients, the following points should be considered:

- Screen for TB with the TB screening tool and diagnose TB with Xpert MTB/Rif.
- Provide TB preventive therapy if TB screening is negative.
- Unless there is a clinical (such as TB and cryptococcal meningitis) or psychosocial contraindication (for example, patient in denial or with severe mental health problems and with no treatment supporter), all clients should be initiated on ART within seven days from diagnosis.
- Same-day initiation may be offered if the client is assessed to be clinically and psychologically ready.
- Where same-day initiation is considered, the focus of the counselling should be
 on making an adherence plan, the benefits of ART and how to deal with ART side
 effects. Recapping of basic HIV and ART knowledge can then be made at the
 subsequent ART follow-up visits.
- Clients who are not ready to initiate ART on the same day should have an
 appointment booked within seven days with the aim of recapping basic HIV and
 ART information and initiating therapy.
- Clients who are re-presenting to care after a period of treatment interruption should be assessed in the same way with a clinical and psychosocial assessment.
 Reasons for stopping treatment should be explored, but the client should not be judged or penalized for stopping medication.
- Although two counselling sessions are recommended in the ART guidelines to cover basic information on HIV and ART, this information may be provided on the same day.

Clients with advanced HIV disease should receive an additional package of interventions to decrease mortality during the frst months on ART. In Ghana, this package consists of:

- History, examination, investigation and treatment of any symptomatic opportunistic infections (OIs), such as TB, cryptoccocal meningitis and toxoplasmosis
- Delay in ART initiation, as follows, if TB or cryptococcal disease is diagnosed:
 - TB treatment is started first, followed by ART as soon as practical within two
 weeks but not later than eight weeks after starting TB treatment.
 - Treatment for cryptococcal disease is started first, followed by ART.
 ART initiation should be deferred until after four weeks of induction and consolidation treatment with amphotericin B or after 4-6 weeks of treatment with high-dose fuconazole induction and a consolidation regimen.
- Provision of cotrimoxazole prophylaxis (for adults with Stage 3 or 4 disease and/or CD4 <350 cells/mm³; for all adults where malaria and severe bacterial infections are endemic; and for all children with priority for those under 5 years)
- Where available, cryptococcal antigen (CrAg) screening for clients with CD4 <100 cells/mm³ and treatment with pre-emptive fuconazole if CrAg positive.
- Increased frequency of follow up during the first three months on ART, including linking with a community health nurse and/or community health worker who is able to perform home visits to ensure that the client's clinical status has not deteriorated and the client is adhering to ART, prophylaxis and OI medication as prescribed.

4.3 Follow-up schedule on ART

	D0	Week 2	Month 1	Month 2	Month 3
Clinical TB screening should be performed at each clinical visit	P	E	(1)	(1)	
Counselling	5	5	5	53	5
Laboratory Tests should be performed at any time if clinically indicated	CD4 Pregnancy test If possible Cr if on TDF Hep B surface antigen Liver function tests TB screening		Hb if on AZT		





Activities performed by a clinician



Month 4	Month 6	Month 8	Month 10	Month 12	Long-term follow up
(1)	#	(P)	(1)	(1)	#
	Take VL			Take VL	If stable offer differentiated models for ART delivery (see section 4.4)
5	Give viral				Adherence should be assessed by the healthcar provider at every clinical visit.
	load key messages. (See Appendix 4)				If group follow up is chosen, group members give peer support for adherence.
	Discuss refill options.				After Month 6, clients should see the counsellor only if a red-fag sign is picked up by the nurse, if client attends late or has a high viral load.
	VL OD4:			VL O.14.''	Viral load yearly
	CD4 if VL not			Cd4 if VL not	If no viral load available, CD4 6 monthly
	available			available	Creatinine (TDF), HB (AZT) and ALT (NVP) should be performed annually if available. If not available, routinely check if there is any suspicion of side effects.

4.4 Differentiated ART delivery for stable adult clients

Definition of a stable adult (non-pregnant) client on ART An adult client may be defined as stable when they have:

- · Been on their current regimen (first or second line) for 12 months or longer
- No current opportunistic infections and stable laboratory indicators if available
- · No adverse drug reactions
- A good understanding of lifelong adherence to ART and evidence of attending appointments on time
- VL <1 000 copies/ml or where VL not available, no decreasing CD4 and no persistent CD4 measurement below 100.

Frequency of clinical visits:

All stable adult clients should be seen for a clinical assessment once every six months.

Frequency of ART refill

- It should be ensured that all stable clients are able to receive a minimum threemonth ART refill.
- At the six-monthly clinical visit, two three-month prescriptions should be made indicating the next refill date in three months and the next clinical visit in six months.
- Longer refills should not be given to clients if, during a given supply period, it
 impacts on other stable clients receiving less than three months of ART supply.
- Where the facility and supply chain can ensure a six-month refill for those clients choosing the individual facility-based six-month refill option, a six-month refill may be supplied. This must be coordinated with facility pharmacy staff and the national supply chain coordination.
- To standardize client follow up and supply chain planning, refills of four and five months should be avoided.

 Refill duration may be adapted for clients who are travelling or children attending boarding school.

Documentation at refill visits

- At refill visits, the client does not require a clinical assessment.
- Therefore, at refill visits, documentation should reflect the date of visit, medication dispensed and date of next visit.
- Documentation for the health centre/CHPS/drop-in centre/community pharmacy refill is described in the standard operating procedures (SOPs) on page 46.

Options for ART delivery for stable adult clients

The decision to differentiate ART delivery should be based on a local situation analysis.

Before considering the differentiated ART delivery options, the following points should be addressed in all ART sites:

- Is there a plan for further decentralization of ART sites in the district?
- Is ART care integrated within the OPD setting? This should be the goal in all district hospitals, health centres and CHPS sites where healthcare workers have received ART training.
- If ART clients are booked on only 1-2 days per week and a particular ART day is heavily overbooked, consider the need to spread clients to additional days of the week.
- Ensure that the maximum refill for each follow-up option is available through
 maintenance of accurate pharmacy data, timely ordering and collaboration with
 higher-level supply chain coordinators.
- Consider offering ART refills outside school hours (evenings, weekends, holidays and vacation schedules) for children and adolescents.
- All sites must use an appointment system. This may be generated using the e-tracker or, where not available or in the health centre/CHPS refill option, a paper diary should be kept.
- All sites (including health centre/CHPS refill sites) should follow the standard defaulter tracing SOP described on page 52–53.

If all these points have been considered and there are still challenges related to facility congestion or long travel distances for clients, consider the alternative refill options described on page 37–38.



It is important to emphasize that, if at any point the client has additional clinical needs, they can be seen by the clinician at any time.

Clients must be educated on what symptoms and signs they should report in between appointments. These include:

- Symptoms and signs of TB: current cough, fever, weight loss, night sweats or other signs suggesting extrapulmonary TB, such as enlarged lymph nodes
- · Persistent diarrhoea or vomiting
- Ongoing or severe headache
- Persistent fever
- New rashes
- Symptoms and signs related to side effects of medications.

The following options for follow up of stable adult clients may be offered from approved public and accredited private ART sites:

- 1. Individual facility-based fast-track refill
- 2. Group facility-based ART refill
- 3. Health centre/CHPS/drop-in centre/community pharmacy refill.

1. Individual facility-based fast-track refill (see SOP, page 39)

This is a facility-based individual model.

Target duration 30 minutes

Clients are seen individually every six months by a trained clinician (nurse, physician's assistant or doctor) and prescribed two three-month scripts of ART. As noted on page 34, if the supply chain is ensured, clients may also be given the choice of receiving all six months of ART. Where the refill is three monthly, clients collect their refills directly from the dispensing point and, when pre-packed, these may be distributed by a lay worker. They do not queue to see the clinician. The client can collect the medication at any time during clinic opening hours on his/her refll day. This model has most value in health facilities where dispensing is performed in a separate room and by a different HCW to the clinical consultation.

2. Group facility-based ART refill (see SOP page 42)

This is a facility-based healthcare worker-managed group model.

Target duration 30-60 minutes

- Experience to date suggests that this model is more popular in health facilities with large cohorts and in urban areas
- As a group model, it provides additional peer support.

Clients are organized into groups of 5-20 and booked at a specific time to meet at the facility. To establish a group dynamic for peer support, clients meet at the facility as a group every three months. Group discussion is facilitated by a HCW or lay worker (such as a model of hope volunteer) and medication is distributed during the meeting. Where the group is facilitated by a lay worker, the medication should be pre-packed in labelled bags at the refill visit. Every three months, they meet as a group and every six months, in addition to the group meeting, they will be seen individually for a clinical review by a clinician assigned for the group clinical review. The client's care booklet should be completed according to the standard documentation for a clinical review and two three-month prescriptions scripted.

3. Health centre/CHPS/drop-in centre/ accredited community pharmacy refill (see SOP on page 46)

Where a client is tested at a facility that is not accredited as an ART site, they should be linked with their nearest ART site for initiation. However, once stable, they should be ofered the choice of receiving their ART either from the ART site, via options 1 and 2 described above, or from their health centre, CHPS, drop-in centre or community pharmacy refill site of choice. If opting for this refill option, they will attend the ART site every six months for a full clinical review and receive their refill at the refill site after three months.

Collection of ART from the approved ART site may be by the HCW, lay worker, community pharmacist or nominated client.

For any of these options, a nominated treatment supporter or family member may collect the ART on the client's behalf if they are travelling or not available due to unforeseen circumstances. Clients should, however, be seen every six months for a full clinical review and have VL testing performed according to the national guidelines.

Table 6: Summary of clinical and refill visit frequency for ART follow up for stable adult clients

Refill option	Frequency of clinical visit	ART refill duration for scripting
Individual facility-based fast-track refill	Every 6 months	3 months (see SOP on page 39)
		See page 34 for conditions for 6-month refill
Group facility-based ART refill	Every 6 months (book as group but additionally have individual clinical assessment)	3 months (see SOP on page 42)
Health centre/CHPS/ drop-in centre/community pharmacy refill	Every 6 months at ART site	3 months (see SOP on page 46)

STANDARD OPERATING PROCEDURE FOR "FAST-TRACK" REFILL

Facility-based individual refill from pharmacy or dispensing point

WHEN

Every 3 months (see page 34 for conditions for 6-month refill)

Any time during clinic opening hours

WHO

The client does not see the HCW for a clinical consultation at the refill visit; the client sees only the ART dispenser

WHERE

Accredited ART site

Direct from dispensing point

WHAT

ART refills

Cotrimoxazole (CTX) refills as indicated in the clinical guidelines

What preparation is needed before implementing this refill model?

- Training of HCW on the model SOP
- Agreement with HCWs dispensing ART on the client flow and documentation for this refill model.

Where is the refill given?

Direct from the pharmacy/dispensing point.

When is the refill given?

The client should be able to attend any time during clinic opening hours on their refill appointment date or at agreed times for fast-track refills for an individual facility. Extended opening hours for the pharmacy should be considered.

Who does the client see during the refill?

The client goes directly to the dispensing point and sees the HCW who has been allocated to dispense medication. They do not queue to see the HCW for a clinical review.

If a six-month refill is feasible (see conditions on page 34), then every visit is a clinical visit and the client will see the healthcare worker who provides a clinical consultation.

What happens during the refill?

The client is asked at the dispensing point if they have any problems today. Full screening tools are not used. If they have a problem, they are directed to the clinician for review. If there are no problems, the client receives their ART refill. The refill documentation is carried out by the dispenser of the medication.

The client should ideally receive their medication within 15 minutes, but should not wait longer than 30 minutes.

What happens at the clinical visit?

A full clinical assessment should be carried out every six months and VL samples should be drawn annually. Where three-month refills are given, two three-month scripts should be written indicating the date of the next refill and the date of the next clinical visit. Only where drug supply can be ensured and the patient chooses, a sixmonth supply of medication may be given at the time of the clinical visit.

What happens on the day of a fast-track refill?

STEP 1

- Use the e-tracker appointment list or patient appointment register to pull out the client care booklets for the next day.
- Identify which clients are receiving ART in the fast-track model.

STEP 2

 For clients in the fast-track model, send the client care booklets to the dispensing point.

Client attends on day of refill appointment any time during clinic

- Opening hours.
 Client attends the dispensing point directly.
 - Client does not have an individual HCW clinical assessment unless the patient requests this.

STEP 4

- Dispenser provides refill as prescribed, and completes client care booklet for refill visit
- The client care booklet is sent to the data clerks for entry.

STEP 5

- At paper-based health facilities, the next refill date should be written in the appointment register.
- If any client does not collect medication as per their appointment, the standard defaulter tracing system should be triggered (page 52).

STANDARD OPERATING PROCEDURE FOR GROUP FACILITY-BASED ART REFILL

This model may be offered at ART sites or health centre or CHPS refill sites.

Implementation experience to date shows that it is most effective at high-volume sites in urban settings.



What preparation is needed before implementing this refill model?

- Training of HCW on the model SOP and completion of documentation in the client care booklet
- If required, agreement with pharmacy staff dispensing ART to pre-pack and label ART for the group refill session. Pre-packing of medication will facilitate groups being led by non-clinicians
- A room or other location (such as a waiting area) should be assigned, and defined booking times should be agreed on for the groups.

How are the groups formed?

- Groups may consist of between five and twenty clients depending on the cohort size at the facility.
- To facilitate group formation, a designated healthcare worker in the clinic should be allocated to coordinate group formation.
- Groups are formed primarily by the healthcare worker as they screen the clients as stable.
- If there are pre-existing support group members or a subgroup of clients who
 would like to receive refills within the same group, then this should be facilitated.
- The list of group members with their contact details should be kept in the facility-held facility group ART register (Appendix 2).
- Each group should be given a specific group number, which is indicated on the front of their client care booklet.

Where is the ART given?

The medication refill is given in the allocated facility room where the group meets.

When is the ART given?

- Each group is booked at a specific time to collect their refill. Ideally, the group should select the timing of their refill.
- Groups may be booked during or after clinic hours or at weekends.
- Three-month ART refills should be given during a group refll.

Who does the client see during this refl!?

The group should be facilitated, if possible, by the same healthcare worker or lay worker/model of hope volunteer at each refill visit to establish rapport with the group.

What happens during the refill?

- Once groups members arrive (a maximum of 15 minutes from the booked time for the group meeting should be given before the activities start), the healthcare worker or lay worker leading the group facilitates discussion.
- Clients are asked as a group if they have any specific clinical problems or any cough, sweats or weight loss.

- Any client with a clinical issue is then directed to see the healthcare worker.
- Clients are then asked to share any other challenges or positive experiences they
 have faced with the group members.
- The length of the discussion is dependent on the participants, but the entire refill session should not take longer than 60 minutes.
- The healthcare worker then distributes the ART, which may be pre-packed, to each group member individually.

What happens at the clinical review?

All the group members should be aligned to receive their clinical review at the same time once every six months. They meet as a group, as described below, but are also seen individually by the healthcare worker assigned to the group that day (note that on the refill visit in between, they are not seen individually). The clinician writes two three-month scripts on the clinical review form of the client care booklets and the dates for the next refill and next clinical review given. Once a year, they will have their VL tested. Aligning the clinical visit for the group facilitates uptake of viral load testing and allows the group to discuss high VL results and other issues that are raised at the annual review.

How are the client care booklets fled?

In health facilities with the e-tracker, the client care booklets should be fled in one folder labelled with the group number to facilitate pulling of files. The group number should be written on the front of the client care booklet. At paper-based health facilities, files may be kept according to groups and replaced for cohort analysis or pulled individually at each group meeting.

What happens on the day of a group refill?

STEP 1

- Use the e-tracker appointment list or patient appointment diary to identify which groups are attending the next day.
- Pull the client care booklets for groups identified.

STEP 2

In settings where a lay cadre will distribute ART to the group (or where the team feels that pre-packing of medication will facilitate dispensing in the group room by the HCW), send the client care booklets to the dispensing point for ART to be dispensed and pre-packed.

STEP 3

- At the time of the refill, the client care booklets and dispensed prepacked medication should be sent to the group meeting room.
- The clients in the group attend at the specified time for their group.
- If any clinical problem is identified, they are referred to see the HCW.
- Facilitated discussion is held for 30-45 minutes.

STEP 4

- The HCW distributes ART to the clients.
- The HCW distributing the medication should complete the client care booklets for a refill visit.
- The client care booklets are sent to the data clerks for entry into the e-tracker.

STEP 5

- In paper-based sites, the next refill date for the group, including the group number, is written into the appointment diary.
- If any client does not collect medication as per their appointment, the standard defaulter tracing system should be triggered.

STANDARD OPERATING PROCEDURE FOR HEALTH CENTRE/CHPS/DROP-IN CENTRE/COMMUNITY PHARMACY REFILL

WHEN

Refill every three months

Clinical visit every six months

WHERE

Refill at health centre, CHPS refill site, drop-in centre or community pharmacy

Clinical visit at ART site

WHO

The healthcare worker or lay worker at refill site

WHAT

ARVs and CTX refills

What preparation is needed for this model?

Refill sites should:

- Have a defined agreement with a specific ART site that will hold the client care booklet and provide the ART and clinical follow up
- Hold an appointment diary for their ART clients
- Nominate who will collect ART from the ART site
- Have HCWs trained in completion of the refill form required to collect ART from the host ART site
- Have HCWs with basic ART and HIV treatment literacy and be aware of common ART side effects and red-alert symptoms and signs.

When is ART given?

For this model, a three-monthly refill will be given.

What happens at the clinical visit?

Clients should attend the ART sites for full clinical review every six months and VL annually.

Steps for HC/CHPS/ Drop-in centre/ community pharmacy refill

STEP '

- The host ART site performs the six-monthly clinical review and scripts two three-month refills.
- The appointment dates for the next refill and the next clinical visit are documented on the client's appointment card.
- Referral of the client to the refill site should be made using the referral form in Appendix 2.

STEP 2

- In the health centre/CHPS refill site, a diary of clients collecting refills is kept, indicating the name, ART number, contact number and date of ART refill for each client collecting refills in a given a month.
- An agreed date is set with the linked ART site for collecting refills for the next month.

STEP 3

 ART supplies for clients attending in a given month, documented on the ART refill form (Appendix 2), should be collected from the ART site by the nominated nurse, lay worker, model of hope volunteer or identified client on behalf of the clients due for ART that month. STEP 4

On arrival at the ART site, the client care booklets are collected.
 Where ART is dispensed from a separate pharmacy, the books with the refills pre-scripted may be taken directly to the dispensing point.

- The nurse or pharmacist dispensing ART should complete their section of the refill form and indicate in the client care booklet that the refill has been dispensed (Appendix 2).
- · The client care booklet is sent for data entry.
- The nominated person collecting the ART then returns the medication to the health centre or CHPS site.

STEP 5

 Clients may opt to collect their refills at the health centre or CHPS site individually, or a group ART follow-up approach may be chosen to provide additional peer support.

STEP 6

 On the day of refill, the screening questions on the monthly refill form are completed, the date of distribution noted, and the date of the next refill documented on the monthly refill form.

Additional considerations for differentiated ART delivery options

Promotion of refill options to clients

- Differentiated ART delivery is founded on client-centred care.
- All the follow-up options should be explained in order for the client to make an informed decision.
- Descriptions of the options may be introduced during ART preparation and then reiterated during follow-up counselling sessions in the frst six months (see counselling outline in Appendix 3).
- The pros and cons of moving care closer to home and the potential benefits of a group approach for providing peer support should be clearly explained.
- Issues concerning maintenance of confidentiality should be emphasized to both
 HCWs and clients when establishing ART services according to the models
 described as this is often a concern that prevents clients from receiving treatment
 closer to their community.
- At all times, the client maintains the right to choose where they receive their HIV care and where they collect ART refills.
- Utilizing models of hope and community health workers to sensitize clients on the available models may also support the uptake of the different options for differentiated ART delivery.

Incorporating family planning into follow up for stable clients

- Women of childbearing age receiving ART through such models must continue to access family planning services.
- Utilization of long-acting contraceptive methods is advantageous as the client does not need regular clinic visits.
- Where clients use depot injections, they should ideally be able to access this on the same day as their ART refill in an integrated approach or in the community.
- If this is not feasible, the client should attend the clinic independently for regular depot injections.

Incorporating TB preventive therapy into refill models for stable clients

TB preventive therapy will be introduced in 2017 in Ghana. Clients in individual refill models should be seen monthly for the first two months and then every two months until completion of TB preventive therapy. While on TB preventive therapy, the triage nurse or person dispensing ART to the client should complete the TB screening tool, but otherwise the refill is carried out as per the standard refill SOP. For clients in a group refill model, where possible try to align group members' TB preventive therapy periods. Clients should be aware of symptoms to report at any time between reflls (for example, rash, diarrhoea, yellow eyes).

Action when a client does not meet the definition of "stable" or enters a new specific population

To enter any of the ART delivery options for stable clients, the client must meet the definition of "stable" as defined on page 34. However, at any point, the client may not be considered stable or may become part of another specific population. Situations to consider include:

- · Poor adherence, missed appointments
- Patient develops a high viral load >1 000 copies/ml or has a decreasing CD4 count

- Patient develops a concurrent OI, TB or other medical condition requiring additional medical follow up
- · Patient becomes pregnant.

If these situations occur, the client should be referred to the appropriate differentiated intervention, such as enhanced adherence counselling pathway, treatment of TB or integrated PMTCT/antenatal care. The client will then continue in this intervention until they again meet the eligibility criteria for stable clients.

4.5 STANDARD OPERATING PROCEDURE FOR TRACING CLIENTS WITH MISSED APPOINTMENTS



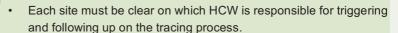
 At enrolment, clients should be asked to consent to tracing. Their decision should be clearly indicated on the client care booklet.



 All ART sites and refill sites should have an appointment register or be able to produce daily/weekly lists of booked appointments from the e-tracker.



 Each site must be clear on who is responsible for generating the electronic appointment list or maintaining a paper-based diary.



- All clients registered for ART preparation, ART clinical and refill
 visits and PMTCT (including the exposed infant) services should
 be given an appointment date, which is recorded in the client care
 booklet and in the e-tracker or appointment diary.
- The appointment diary or appointment list from the e-tracker should be used to pull the client care booklets the day before and to pre-pack refills in larger facilities for group refills (see SOPs, Section 4.4).



- After the client receives ART services, attendance should be indicated in the appointment list/diary. The client should be given an appointment card on which the next appointment date is documented.
- At each visit, whoever is registering the client should ensure that an up-to-date phone number is available and is documented in the client care booklet.



- Files of clients who have missed appointments should be set aside in a missed appointment tray/area.
- If the client has not attended their appointment three days after they were booked, the tracing procedure should be triggered.
- Tracing should first be attempted by phone, firstly contacting the client and if not reachable the treatment supporter.



- If the client is reached by phone, a date for attendance should be agreed and documented in the client care booklet and entered into the e-tracker.
- If this date is not kept, the client should continue to be traced until
 they are declared lost to follow up (non-attendance for three months
 from their booked appointment).



 Where the client or treatment supporter cannot be reached by phone on three consecutive days, the model of hope volunteer, community health nurse or community health worker should attempt to reach the client at home.



- If the client is not reached on the first occasion, a second attempt should be made after seven days. When the client is reached, a date for attendance should be agreed on.
- If the client has not attended after three months attempt one further phone call and /or home visit. If client is not found document as loss to follow up.
- The outcome of the defaulter tracing should be indicated in the client care booklet. Outcomes of tracing include:
 - On ART at the clinic (incorrect documentation)
 - Lost to follow up
 - Died
 - Moved away and not on treatment
 - · Official transfer out
 - Self-transfer to another health facility; still on ART.





5.1 Differentiated service delivery for HIV in children and adolescents

5.1.1 Differentiated HIV testing services for children and adolescents (10–19 years)

In 2015, the estimated ART coverage for children in Ghana was 26%. Identification of children with HIV is a priority, but targeted strategies should be employed to ensure efficient use of resources.

The following children should be routinely offered opt-out PITC:

- Any child or adolescent of an HIV-positive mother (as part of the PMTCT programme or through index client testing) (see SOPs on page 22–23)
- Any child or adolescent in an inpatient or malnutrition ward
- Any child or adolescent presenting to the emergency department
- Any child or adolescent presenting to MCH, EPI or OPD services with symptoms or signs suggestive of HIV infection
- Any child or adolescent with TB
- Any child or adolescent with an STI
- Any child attending the under-5 clinic.

HTS for children older than five years and adolescents presenting to the OPD should be offered if the adolescent/guardian answers "yes" to any of the following questions:

- Has the child ever been treated for TB?
- Has the child had recurring skin problems (such as herpes zoster)?
- Has the child had recurrent ear discharge?
- Has the child presented with significant weight loss?
- Has one or both of the child's natural parents died?

If a child has previously been tested, re-testing is not indicated unless there is suspicion of recent exposure (multiple blood transfusions, sexual abuse or new symptoms). Testing children for HIV often poses challenges for healthcare workers regarding the management of disclosure and the issue of consent. In Ghana, the age of consent for HIV testing is 16 years. However, for children below this age, two important principles should be applied:

Principle 1: The mature minor

The consent of a parent or caregiver is required before performing an HIV test on a child who is younger than 16 years. However, any person who is between 14 and 16 years and is sexually active, married, pregnant, a parent or requests HTS is considered to be a mature minor and is able to give full informed consent.

Principle 2: The best interests of the child

If a parent or caregiver will not or cannot give consent for a child younger than 16 years and the child is not classified as a mature minor, the healthcare worker can exercise the "best interests of the child" principle and seek approval from the person in charge of the clinic or hospital to perform the HIV test. This includes when:

- A child is ill and HIV diagnosis will facilitate appropriate care and treatment
- A child is a survivor of sexual abuse
- · A child is sexually active
- A child is concerned about mother-to-child transmission.
- A child has been exposed to HIV through vertical or sexual transmission
- A child expresses concern that, given an HIV-positive result, he or she will be denied access to care and treatment by a parent/caregiver.

In some cases when this principle is applied, a temporary shelter or foster home may have to be provided upon consultation with the hospital authority/medical social welfare department.



Please do not avoid performing HTS for children and adolescents. If you do not feel comfortable testing a child or adolescent, please seek further support from your supervisor or local mentorship team.

5.1.2 Differentiated ART initiation for children and adolescents

- The recommendation for rapid initiation within seven days should be followed for children and adolescents. However, it should be recognized that education of the caregivers responsible for delivery of a younger child's ART may take more sessions.
 - Where possible, two caregivers should be educated, especially where it is determined that the child may spend time in different houses (grandmother, aunt, etc.).
 - Adolescents should be engaged in the basic HIV and ART education and in making an adherence plan.
 - How the basic HIV and ART education is carried out will depend on the age of the child and the decision made with the guardian on disclosure.
 - Disclosure may be introduced in phases according to the age of the child.
 - Although individual children's ability to understand the concepts of HIV and ART will vary by age, partial disclosure should be achieved at least by the age of nine and full disclosure aimed for no later than 12 years of age.
 - If the guardian is not willing to disclose to the child, the healthcare worker must proactively initiate and guide the discussion.
 - If a child is not fully disclosed to by the age of 10, this case should be taken seriously and the case discussed with an experienced clinician.

5.1.3 Differentiated ART delivery for children and adolescents

Where is ART provided?

- Paediatric ART initiation and management should be decentralized to all ART facilities, ensuring that there are trained health service providers.
- A family approach should be taken. In facilities where ART care and MCH services
 are separate, follow up of both the mother and the child should be performed in
 MCH until the child is five years old.
- After five years of age, a family approach should be implemented in the ART/OPD setting, which ensures that the mother and child are seen on the same day.
- Adolescents should be seen in the OPD/ART clinic, but booked on the same day and offered group refill options (See page 62).

Who provides ART?

 Healthcare workers, including nurses, should receive specific training to provide ART follow up for children and adolescents.

Who provides psychosocial support?

- Psychosocial support for children and adolescents is particularly important.
 Ongoing assessment of disclosure status should be made each time the child is reviewed with the aim of achieving full disclosure by the age of 12.
- Every clinic should have at least one healthcare worker trained to perform
 paediatric disclosure counselling and one healthcare worker who is focused on
 providing adolescent-friendly services. One of the most important factors is for
 healthcare workers to approach adolescents and young adult clients in a nonjudgmental manner.
- Adolescent or young adult peer educators have been shown to provide additional support for adherence and retention.
- Larger sites should try to identify 2-3 adolescent champions who should receive some basic training and may support treatment literacy activities and tracing of those clients who default.

Adolescent peers may be based at facility level to help facilitate clinic activities on child and adolescent clinic days, and engage with clients in the community to provide additional adherence support.

When is ART delivered for children?

Clinics should book HIV-positive children and their mothers on the same day to enable peer support for both the guardian and the older children and adolescents.

To be eligible for 6-monthly clinical visits, a stable child is defined as:

- Older than five years of age
- VL <1 000 copies/ml (if VL is not available, then there should be no evidence of immunological failure or a decreasing CD4 count)
- No concurrent Ols
- Caregiver/client has a good understanding of lifelong adherence to medication and regular appointment attendance
- On adult ART doses
- Fully disclosed.

Table 7: Frequency of follow up for children and adolescents on ART

Age	Where	Frequency of clinical visits	Frequency of ART refll visits	Grouping
0-2 years	MCH family approach with integrated mother and child follow up	Week 2 Month 1, monthly	N/A All clinical visits	Book HIV-positive mother and child on same day to enable peer support for caregivers
2-5 years	MCH family approach with integrated mother and child follow up	Week 2, Month 1, Month 2, Month 3, 3 monthly	, N/A All clinical visits	Book HIV-positive mother and child on same day to enable peer support for caregivers
5-10 years	Family approach with integrated mother and child follow up in ART clinic/ OPD	Week 2, Month 1, Month 2, Month 3, Month 6 3 monthly until stable, on adult doses and fully disclosed Once stable on adult doses and fully disclosed, move to 6 monthly	3-monthly refill through differentiated refill option	Book HIV-positive mother and child on same day to enable peer support for caregivers —"paediatric refill group"
10-19 years	In ART/OPD clinic	Week 2, Month 1 Month 2, Month 3, Month 6 If stable and fully disclosed, 6 monthly	3-monthly refill through diferentiated refill option	"Adolescent group ART follow up"

Group ART follow up for children and adolescents

Family group ART follow up

For mothers of children who are having monthly or three-monthly clinical review in MCH and for those children older than five years who are attending the ART/OPD clinic every three months, it is recommended that they are booked on a particular day of the week/month (depending on clinic numbers). Clients should be offered the opportunity to participate in group discussion facilitated by a healthcare worker or lay worker. Peer-to-peer sharing of experience should be encouraged.

Facility-based adolescent group refill

Once stable and fully disclosed, adolescents may receive their ART through a group approach. This approach provides additional peer support and should integrate tailored adolescent health education activities (including SRH education) alongside collection of ART. As HIV care is decentralized, the numbers of adolescents in any given facility are likely to be small, but a group approach should still be offered where possible. If an adolescent does not choose to join a group, they will continue to receive three-monthly refills via the standard ART clinic follow up.

STANDARD OPERATING PROCEDURE FOR ADOLESCENT GROUP ART REFILL



WHEN

3-monthly refill;
6-monthly clinical review;
Ideally, outside school hours

WHERE

Room at health facility

WHO

Healthcare worker or lay worker;

Encourage engagement of
adolescent peers

WHAT

ART; CTX:

SRH education;

Interactive games and activities

What preparation is needed before implementing this refill model?

- Healthcare workers should be trained on specific facilitation methodologies for adolescents.
- If feasible, 1-2 peers should be identified. These peers will co-facilitate the group sessions and provide additional support as required in the community, including tracing of defaulters.
- Pre-packing of medication will facilitate groups being led by lay workers.
- These groups will function as a support group while also providing ART refills.

Where?

The group meets in a defined room at the ART facility or health centre/CHPS refill site.

When?

The group meets every three months. Each group is booked at a specific time to collect their refill. Ideally, the group should select the timing of their refill. Groups may be booked after school hours or at weekends.

Who?

The healthcare or lay worker facilitates the group. Where possible, an adolescent peer may also facilitate the group discussion.

How are the groups formed?

Groups can be made up of between five and twenty clients. In order to facilitate group formation, a designated healthcare worker in the clinic should be allocated to coordinate group formation. Groups are formed primarily by the healthcare worker. They may be formed as the healthcare worker screens clients and determines them as eligible, as consent has been provided by the caregiver, and as referral is made to the designated focal point for the groups. Groups may be formed from existing support groups.

It is suggested that children and adolescents are grouped according to their age groups (10-14, 15-19 and 20-24). The list of group members with the contact details should be kept in the facility-held ART group register (Appendix 2). Each group should be given a specific group number, which is indicated on the front of the client care booklet and on their appointment card

What happens during the refill?

Once group members have arrived (a maximum of 15 minutes after the booked time for the group meeting should be given before the activities start), the healthcare worker leading the group should facilitate discussion. Clients are asked as a group if they have any specific clinical problem or TB symptoms, such as any coughs, sweats or weight loss. Any client with a clinical issue is then directed to see the healthcare worker. There should be a specific activity for the day chosen from a selection of topics that can be rotated at each group meeting. The choice of topics should recognize the age and developmental status of each group. Topics may include the following:

- Growing up: changing bodies, changing emotions, feeling good about ourselves
- · Coping with difficult situations, problem solving
- Sex and relationships: love and sex, safer sex, social pressures to have sex
- Unwanted pregnancy and use of contraception; PMTCT
- Living with HIV
- ART and adherence
- Disclosure
- Relationships with family and friends.

There should also be time allocated for recreational activities, such as singing and games.

The length of the discussion depends on the participants, but the entire session should not take longer than 90 minutes.

The healthcare worker then distributes pre-packed and labelled medication to each group member individually.

What happens at the six-monthly clinical visit?

All the group members should be aligned to receive their clinical review at the same time. For stable adolescents, this should be twice a year. At this visit, they still meet as a group for the discussion and activities, but the healthcare worker also sees them individually. Once a year, the HIV viral load sample is drawn. Aligning the clinical visit for the group facilitates uptake of viral load testing and allows the group to discuss viral load results and other issues that are raised at the clinical review.

How are the client care booklets fled?

The client care booklets should be filed together in a file indicating the group number. This facilitates pulling of files on days when group refill options are booked.

What happens for the group refill?

STEP

- Use the e-tracker appointment list or patient appointment diary to identify which groups are attending the next day.
- Pull the client care booklets for groups identified.

STEP 2

- In settings where a lay cadre will distribute ART to the group (or where the team feels that pre-packing of medication will facilitate dispensing in the group room by the HCW), send the patient care booklets to the dispensing point for ART to be dispensed and prepacked in named bags.
- At the time of the refill, the client care booklets and pre-packed medication should be sent to the group meeting room.

STEP 3

- The clients in the group attend at the specified time for their group.
- If any clinical problem is identified, they are referred to see the HCW. This may be in the clinic, or the HCW may also consult where the group is facilitated if space allows.
- Facilitated discussion is held for 30-40 minutes and there are games and activities for another 30-40 minutes.

STEP 4

- The HCW distributes ART to the clients.
- The HCW distributing the medication should complete the client care booklet according to the SOPs.
- The client care booklets are sent to the data clerks for entry into the e-tracker.

STEP 5

- The next refill date is written into the appointment diary indicating the group number.
- If any client does not collect medication as per their appointment, the standard defaulter tracing system should be triggered.

5.2 Differentiated service delivery for HIV in pregnant and breastfeeding women



5.2.1 Differentiated HIV testing services for pregnant and breastfeeding women.

HIV testing should be made available in the ANC, labour and delivery ward and PNC. Pregnant and breastfeeding women should be re-tested according to the national HIV testing guidance.

5.2.2 SRH/HIV service integration

The main principle of providing ART to pregnant and breastfeeding women is to provide an integrated service where the mother can receive the following services on the same day, in the same room and from the same healthcare worker:

- ANC/PMTCT/ART
- Delivery/PMTCT/ART
- Postnatal care/PMTCT/ART, including the care of the HIV-exposed baby.

5.2.3 Differentiated ART delivery for pregnant and breastfeeding women

Where?

Any accredited ART or PMTCT site should provide PMTCT services. ART and sexual and reproductive health (SRH) services should be integrated and provided at MCH clinics, antenatal wards, labour and delivery wards or postnatal clinics. In postnatal services, HIV-positive mothers and their exposed infants should be seen in the same clinic (MCH/under 5) in a "family approach".

When?

 All pregnant women should be tested for HIV at their first ANC visit. Those found to be HIV positive should be offered same-day initiation of ART at the first ANC visit. Explain that the motivation to start ART is to suppress the mother's viral load and to protect the baby.

- PMTCT services should be available during standard clinic hours, and must also be available 24 hours a day in the maternity unit to ensure that services are provided to women during labour and delivery. Women newly initiated during ANC should be seen two weeks after initiation and monthly thereafter till delivery.
- After delivery, the infant should be seen within 3-7 days, at six weeks and monthly thereafter until six months (these visits should coincide with the normal child welfare clinic visits).
- After six months, the mother and exposed baby should be seen together every three months in a "family" approach until the child has tested HIV negative at 18 months or 12 weeks after complete cessation of breastfeeding.

Women already on ART who are stable and receiving their ART through one of the differentiated models of ART described on page 37-38 may choose to continue to receive their ART through this model. However, they must attend the additional antenatal and postnatal visits, including the appropriate follow up of the HIV-exposed infant.

Who initiates ART?

Any trained healthcare worker should initiate ART to a pregnant or breastfeeding mother (refer to the task-sharing guidelines for Ghana, 2017).

Who should provide psychosocial support?

Trained healthcare workers should provide psychosocial support. Where possible, linking a newly diagnosed pregnant mother with an HIV-positive woman who has already undergone PMTCT has been shown to support adherence, disclosure to partners and reduce loss to follow up.

5.3 Differentiated Service delivery for HIV in key populations



5.3.1 Differentiated HIV testing services for key populations

Key populations (KPs) are defined in Ghana as female sex workers (FSW), men who have sex with men (MSM), transgender people, people who inject drugs (PWID), and prisoners. HIV prevalence in key populations (FSW, MSM and PWID) is considerably higher than in the general population (FSW 11%; MSM 17%). Testing key populations is therefore high yield; however, to reach key populations, community-based mobilization and testing is required. In addition, for members of key populations who test negative, it is an important opportunity for linkage to effective prevention services and regular HIV re-testing. HIV re-testing is recommended every three months in key populations with ongoing high-risk behaviours.

The building blocks of HTS should be adapted to reach out to key populations (KPs) in the community.

The role of peers and KP case managers in mobilization, testing and linkage to care and treatment should be highlighted as a key strategy in reaching KPs.

HIV self-testing (HIVST) in these high-risk populations will also be introduced in a phased approach.

WHEN

The timing of community-based HTS should be appropriate to suit key population members

For those testing negative, re-testing is recommended every 3 months while high-risk exposure continues

WHERE

Community-based identified hotspots

Drop-in centres for key populations Bars, clubs, known brothels

WHO

Mobilization: KP peers Testing: any trained healthcare workers, including KP peers HIV self-testing to be introduced in pilot settings

WHAT

Community-based HIV testing should be integrated with:

STI and TB screening

Malnutrition and BP screening

Prevention strategies: health promotion and distribution of condoms and lubricants

5.3.2 Differentiated ART delivery for key populations

The SOPs for HIV care for key populations in Ghana provide the full details of the clinical service package that should be provided in Ghana.

With respect to ART delivery, all key populations who are defined as stable, according to the definition on page 34, should be offered the same differentiated refill options as the general population (see Section 4.4).

Where is ART provided?

Key populations will receive ART within the public health system, including at decentralized ART sites if they choose.

In addition to the option of health centre and CHPS refill sites, existing drop-in centres for key populations may function as refill sites. A designated staff member must be

responsible for collecting ART for clients from the named ART site using the SOPs described on page 46.

Who provides ART for key populations?

Lead healthcare workers should be trained in KP competencies and sensitization. Further training should aim to include HCWS across ART sites.

Lay counsellors, including peers, should complement the work of trained HCWs in providing ART services to Kps, including adherence support and tracing of clients who miss appointments.

What services are provided?

In addition to ART, each key population requires a specific medical package. For details of the package, please refer to the Ghana 2017 SOPS for key populations. Provision of this medical package should be integrated with the delivery of ART via the chosen differentiated ART follow-up option.

6

DIFFERENTIATED
ART DELIVERY FOR
CLIENTS WITH HIGH
VIRAL LOAD

By 2020, the goal is for 90% of all people living with HIV in Ghana to have access to viral load testing and for 90% of those clients on ART to be virologically suppressed, defined as having a VL <1 000 copies/ml.

Having a functional laboratory is only one part of the strategy to ensure viral load scale up. In addition, the following aspects must be implemented:

- Healthcare worker education on how and when to take viral load samples and interpretation of viral load results
- Healthcare worker education on the delivery of enhanced adherence counselling for clients with a viral load >1 000 copies/ml
- Implementation of programmatic clinic systems to ensure uptake of viral load and action on results (for example, fagging systems).
- Client education to raise awareness, create demand for testing and ensure understanding of VL results.

Client education

Client education on viral load is an essential step in the VL implementation plan. Clients should know:

- When their viral load should be taken
- · Why it is being taken
- How to interpret the result.



- Key messages on viral load (outlined in Appendix 4) should be given to clients during ART preparation and prior to blood sample collection for VL.
- This session can be conducted as a group if patients are triaged for viral load and blood drawn together.
- An undetectable viral load does not mean that the virus is no longer there.
 Make sure that the patient understands this, and that they know that they must continue to take their ARVs if their viral load is suppressed.

Identifying clients due for viral load testing

- Clients should be routinely tested six and twelve months after ART initiation and then annually.
- Ideally, the months on ART should be documented in the client care booklet, or clients may be identified by using their month of initiation to indicate when VL is due.
- The e-tracker is programmed to fag those clients who are due for VL testing.
- Through education, clients themselves should request VL testing annually.

Action on receipt of the first viral load result

When the VL results are received:

- The viral load result should be entered into the e-tracker by the data officer.
- The client care booklet should be pulled, and the VL result documented in the follow-up visit form.
- For clients with VL >1 000 copies/ml, the file should be fagged manually or electronically to indicate that this client needs action to be taken on their VL result.
- The client must be traced and asked to come to the clinic as soon as possible. The client may be phoned or traced via a community worker using the clients' tracing information.
- The high viral load summary form (Appendix 5) should be opened. As the steps of the VL algorithm are worked through:
 - The healthcare worker should complete the patient information, previous VL results and ARV information.
 - The healthcare worker performing enhanced adherence counselling (EAC) should complete the details of each session.

Figure 5: Action on receipt of viral load results



VL results arrive

Enter results into e-tracker and document in client care booklet

If VL >1 000 copies/ml, file should be kept aside and fagged

Open the high viral load summary form



Trace all clients with viral load >1 000 copies/ml

A staff member should be allocated to trace these clients by phone or through a community visit

The client should be advised to attend the clinic as soon as possible



First consultation when VL result >1 000 copies/ml given

The clinician should make a full clinical assessment

If clinically failing an urgent assessment is required for possible expedited switch to second line

The first enhanced adherence counselling session should be performed

Patient is given a one-month supply and booked for 2nd counselling
session in one month



One month after 1st EAC

2nd enhanced adherence session is given
Give 2 months' supply and book client for repeat VL testing in 2 months



Two months after 2nd EAC

Take VL 2



Review patient with VL 2 result

If <1 000 copies/ml, continue first line

If >1 000 copies/ml, switch to second line according to VL algorithm

Action plan for a client with a first viral load of less than 1 000 copies/ml

When the patient is suppressed, the client should be congratulated and encouraged to continue with their current regimen.

If they meet the additional eligibility criteria, they should be offered the options
for differentiated ART service delivery for stable clients that are available at their
health facilities (see Section 4.4).

Action plan for a client with a first viral load of more than 1 000 copies/ml

If the client already has signs of clinical failure, discuss urgently with a clinician to decide on future management. Adherence will have to be assessed, but factors such as duration on treatment and previous ART exposure should be considered when assessing likelihood of resistance and the urgency of immediately switching to a second-line regimen.

- The clinician should make a thorough clinical assessment. All the standard steps of an ART follow-up consultation should be completed, but in addition the clinician should:
 - Take a history and examine client for signs of Ols.
 - Perform a thorough screening for TB.
 - Inquire about adherence to ARVs and use of other medications (orthodox or herbal).
 - Inquire about mental health (for example, depression, alcohol or other substance use).
 - Carry out enhanced adherence counselling session 1 as soon as possible and session 2 (Appendix 6) one month later.
- With the client's permission, link with the community health nurse or community health worker in their home area who may be able to give additional adherence support in the community.
- Clients who are in group models may benefit from having other group members attend their EAC sessions with them.
- · Repeat the viral load test three months after the first EAC session.

Programmatic strategies to ensure completion of EAC and repeat VL testing

Every appointment for a client whose last VL was >1 000 copies/ml should be fagged using the e-tracker appointment list and/or in the appointment register. Hence, anyone appearing with this fag will either need EAC or be due their repeat VL test. If a client defaults on their appointment for EAC or repeat VL testing, they should be traced as per the standard defaulter tracing system.

District HIV focal points should be supplied with a list from the laboratory indicating, for each health facility, the clients with a VL >1 000 copies/ml. Mentors may then use these lists of high viral load clients to assess whether clients have completed EAC and repeat VL testing. It is suggested that mentors check the lists four months after receipt (for example, if results are received in January, check in April) to see the outcome of EAC and repeat VL testing.

Action plan for the repeat viral load result

Repeat VL after counselling is <1 000 copies/ml

If the repeat viral load has suppressed to less than 1 000 copies/ml, the client should be congratulated and can continue their first-line medication. Discuss the ongoing importance of good adherence and the goal of maintaining a viral load less than 1 000 copies/ml. They should return to or be offered their differentiated ART delivery refill option of choice.

Repeat VL after counselling is >1 000 copies/ml

If the second viral load remains more than 1 000 copies/ml, the client's case should be discussed in a multidisciplinary approach. This does not have to be at a formal meeting, but the team involved in the client's clinical care must discuss the outcomes of the EAC sessions and clinical review. The completed high viral load form may act as a summary for this discussion. The preferred second-line regimens may be found on page 25 for adults and page 43 for children in the Guidelines for Antiretroviral Therapy in Ghana.

Switching to second line

Figure 6: Differentiated service delivery model for switching to second-line ART

WHEN

A decision to switch to second line should be made within 2 weeks of receiving the second high viral load >1 000 copies/ml

WHERE

Second line should be initiated at the client's ART clinic. Avoid asking patients to travel to another site

Second-line drugs should be available at all approved ART sites

Refills of second line may occur at CHPS/health centre refill sites or drop-in centres once the client is stable

WHO

Any healthcare worker who has received ART and VL training should be able to switch a client to second line

Remote decision support should be available from an experienced clinician at district level for staff in decentralized ART sites for discussion of difficult cases

WHAT

Clinical investigation, including screening for TB and hepatitis B

Counselling preparation

Follow up on second line

Follow up on second line will then follow the same schedule as when first line was initiated:

- Week 2, Month 1, Month 2, Month 3, Month 4, Month 6
- VL should be performed at Month 6 on second line
- If VL is <1 000 copies/ml, the client may then be offered differentiated models of ART delivery, as described in section 4.4.

Access to third-line antiretrovirals

Clients failing second-line antiretroviral regimens (i.e., they have had two consecutive viral loads of more than 1 000 copies/ml three months apart and after an adherence intervention) should be referred to the regional or tertiary level for possible genotyping and assessment for a third-line regimen.

Special considerations for children and adolescents at risk of treatment failure



The viral load algorithm is the same for children and adults. All the principles outlined in this section apply to the management of viral load and high viral load in children. However, these additional points should be considered:

- Children and adolescents have higher rates of treatment failure than adults.
- Children are usually dependant on a caretaker for administration of their ARVs and, for many who are orphaned, that caretaker often changes or is elderly.
- When a child is identified with a high viral load, the multidisciplinary team at the clinic should discuss this case and consider a home visit.
- A common barrier to adherence for children and young adolescents is nondisclosure. Working with the caretaker to fully disclose is therefore an essential step in the enhanced adherence process for a failing child.

- An assessment by a social worker may also be needed.
- Further community support for this child should be explored. There may be
 another adult or peer on ART living in the same community who may be willing
 to support the child and their family as a daily treatment supporter to improve
 adherence to medication.
- Ensuring this child's follow up through enhanced adherence and repeat viral load is imperative.
 - If the second viral load remains more than 1 000 copies/ml, the child's
 case should be discussed by the team as soon as possible to decide on an
 appropriate switch to second line.
 - If on a PI-based first-line regimen, non-adherence is more likely than resistance. However, discuss with an experienced clinician to decide whether genotyping is indicated.

DIFFERENTIATED
ART DELIVERY FOR
CLIENTS WITH
CO-INFECTIONS AND
CO-MORBIDITIES

TB/HIV integration

The aim of TB/HIV integration is to ensure that:

- · All clients diagnosed with TB are tested for HIV as an entry point to HIV care
- Intensified case finding (ICF) is implemented so that all HIV-positive clients are screened for TB at every clinical visit. TB screening does not need to be performed at every refill visit unless the client has a respiratory complaint.
- For any HIV-positive client with a positive symptom screen for TB, that
 investigation is carried out using Xpert MTB/Rif as the first diagnostic test.
 Whether Xpert MTB/Rif is available or not, smear microscopy should be done as
 an adjunct to support client monitoring.
- All HIV-positive clients are aware of what symptoms are related to TB and that they should report any time
- · The delay in initiating ART in co-infected clients is reduced
- Prevention of TB through the provision of TB preventive therapy is enhanced
- Prevention of TB through ensuring effective TB infection control policies is enhanced.

The goal should be that all clinicians and nurses are able to commence both TB and HIV treatment and provide a one-stop service for the client.

Where are TB/HIV services provided?

In health facilities where the TB and ART clinics are separate:

- For clients whose first diagnosis is TB, TB treatment and ART should be initiated within the TB clinic. After successful completion of TB treatment, they are transferred to the ART clinic.
- For clients on ART who develop TB, they should receive their TB treatment and ART in the TB clinic for the duration of their TB treatment. After completion of TB treatment, they should be referred back to the ART services.
- In health centres and CHPS sites where both TB and HIV services are provided, the goal is to provide reflls for both diseases in the same clinic room.

When are TB/HIV services provided?

Provision of ART and TB medications should be on the same day. ART initiation should follow TB initiation as soon as possible within two weeks of starting TB treatment and no more than eight weeks after.

Refill durations should be aligned during the period of TB treatment.

Who provides TB/HIV services?

Healthcare workers working in the TB clinic should be trained to deliver ART.

Services should be provided by any healthcare worker trained in TB and ART management.

NCD/HIV integration

People living with HIV are at higher risk of developing cardiovascular disease. Hence, identifying cardiovascular risk factors and initiating management of hypertension and diabetes is becoming increasingly important as clients live longer on ART.

Health education

Health education messages to prevent non-communicable diseases (NCDs) should be integrated into the routine health education messages at the OPD and in ART counselling. These should include advice on stopping smoking, a healthy diet that includes the reduction of salt, and taking regular and adequate exercise.

Screening for hypertension and diabetes

Once on ART, screening for hypertension and assessment of overall cardiovascular risk should be integrated into the clinical review visit. For those with symptoms or who are at higher risk (obese or family history of diabetes), checking of fasting blood glucose may be carried out as part of routine annual monitoring investigations within the context of good clinical practice.

Where is integrated NCD/HIV care provided?

If HIV care is provided in a separate ART clinic, other chronic co-morbidities should be managed in the ART clinic in an integrated manner where possible.

Where HIV care is already integrated in the OPD, HIV and other chronic comorbidities should be managed in the OPD on the same day.

When is integrated NCD/HIV care provided?

Clients with multiple uncomplicated chronic co-morbidities should receive follow up for all conditions, ideally on the same day.

Clients with co-morbidities that are stable should receive their medication reflls through the same differentiated model of care as their ART. Where the same duration of refll is not available, the additional medication may be collected directly from the pharmacy with the clinical review occurring every six months.

Who provides integrated NCD/HIV care?

Ideally, the same clinician should provide follow up for different chronic comorbidities. Where task sharing has not occurred for a particular condition or where the case is medically complicated, the client should be triaged to see a physician assistant or doctor.



APPENDIX 1:

Questionnaire for baseline assessment of differentiated service delivery for HIV

Differentiated HTS

Access to HTS	
How many (%) hospital sites offer HTS	
How many (%) health centres offer HTS	
How many (%) CHPS sites offer HTS	
M&E	Facility
Estimated total people living with HIV	
Estimated number of adults living with HIV	
Number of adults tested in the past 6 months	
Estimated number of children living with HIV	
Number of children tested in the past 6 months	
% of STI clients tested for HIV in the past 6 months	
% of TB clients tested for HIV in the past 6 months	
% of IPD clients tested in the past 6 months	
% of emergency room clients tested in the past 6 months	
Where are HTS services offered?	
Is PITC offered from all entry points (OPD, IPD, emergency room, ANC, Family Planning, TB, STI, nutrition, laboratory)?	
Is facility-based index client testing offered?	
Is community-based index client testing offered?	
Is targeted outreach testing performed at least once per quarter?	
When are HTS services offered?	
Are HTS services available during working hours every day?	
Are HTS services available overnight and at weekends in maternity and IPD?	
Who is supporting and performing HTS?	
How many staff members are trained to perform HTS?	

Differentiated HTS for children and adolescents	
How many staff members are trained to perform dried blood spots for early infant diagnosis?	
Are screening questions used in the OPD to identify children who should be tested?	
How many staff members are trained to perform paediatric disclosure counselling?	
Are adolescent peers involved in mobilizing other adolescents for testing	?
Differentiated HTS for specific populations	
Are HTS services adapted for any key populations (such as moonlight testing, involvement of peers)?	
Are HTS services adapted for men?	

Differentiated ART delivery

Current Access to ART and PMTCT	
How many ART sites are in the district	
How many PMTCT sites are in the district	
M&E	Facility
Number on ART	
Adult retention at 12 months	
Adult retention at 48 months	
Paediatric retention at 12 months	
Paediatric retention at 48 months	
PMTCT retention at 12 months	
PMTCT retention at 48 months	
Is there an appointment system?	
Is the defaulter tracing standard operating procedure carried out?	
Healthcare worker workload	
How many patients does each HCW see on an ART day?	
How many days of the week is ART given?	
From what time is ART provided and until what time?	
Health service providers' perception of workload	
Client barriers	
How far are clients travelling to reach the clinic?	
What are the costs of transport for clients?	

How long do clients wait from when they arrive to when they leave the clinic? What are the biggest challenges to accessing ART? Describe the refill options to a group of clients. Which options address clients' challenges? Is more than one option warranted? Differentiated ART delivery for stable clients What maximum refill is given routinely for stable patients? What is the schedule for clinical follow up in the clinic? What is the schedule for counselling follow up? Is there an individual fast-track refill option? Is there a facility-based group refill option? Is there a health centre/CHPS/drop-in centre refill option? Describe the refill options to a group of HcWs. Which options address their and their clients' challenges? Is more than one option warranted? Differentiated ART delivery for children and adolescents Is a family approach offered for children aged 0-5 years and their mothers in MCH? How frequently are children aged 0-2 years seen? How frequently are children aged 2-5 years seen? Is group ART follow up offered for adolescents? Are adolescent peers involved in adherence support and defaulter tracing? Differentiated ART delivery for pregnant and breastfeeding women Is PMTCT/ART and ANC integrated? Is a family approach offered postnatally for HIV-positive breastfeeding women and their exposed babies? Differentiated ART delivery for key populations Is there a healthcare worker trained in the medical package for key populations? Are peers involved in treatment literacy and tracing activities for key populations? Are refills available from drop-in centres? Differentiated ART delivery for patients with high viral load Is there a fagging system to identify who needs a viral load taken? Is there a fagging system to identify who has a VL >1 000 copies/ml?		
Describe the refill options to a group of clients. Which options address clients' challenges? Is more than one option warranted? Differentiated ART delivery for stable clients What maximum refill is given routinely for stable patients? What is the schedule for clinical follow up in the clinic? What is the schedule for counselling follow up? Is there an individual fast-track refill option? Is there a health centre/CHPS/drop-in centre refill option? Is there a health centre/CHPS/drop-in centre refill option? Describe the refill options to a group of HCWs. Which options address their and their clients' challenges? Is more than one option warranted? Differentiated ART delivery for children and adolescents Is a family approach offered for children aged 0-5 years and their mothers in MCH? How frequently are children aged 0-2 years seen? How frequently are children aged 2-5 years seen? Is group ART follow up offered for adolescents? Are adolescent peers involved in adherence support and defaulter tracing? Differentiated ART delivery for pregnant and breastfeeding women Is PMTCT/ART and ANC integrated? Is a family approach offered postnatally for HIV-positive breastfeeding women and their exposed babies? Differentiated ART delivery for key populations Is there a healthcare worker trained in the medical package for key populations? Are peers involved in treatment literacy and tracing activities for key populations? Are peers involved in treatment literacy and tracing activities for key populations? Are peers involved in treatment literacy and tracing activities for key populations? Are refills available from drop-in centres? Differentiated ART delivery for patients with high viral load Is there a fagging system to identify who needs a viral load taken? Is there a fagging system to identify who needs a Viral load taken?		
Clients' challenges? Is more than one option warranted? Differentiated ART delivery for stable clients What maximum refill is given routinely for stable patients? What is the schedule for clinical follow up in the clinic? What is the schedule for counselling follow up? Is there an individual fast-track refill option? Is there a facility-based group refill option? Is there a health centre/CHPS/drop-in centre refill option? Describe the refill options to a group of HCWs. Which options address their and their clients' challenges? Is more than one option warranted? Differentiated ART delivery for children and adolescents Is a family approach offered for children aged 0-5 years and their mothers in MCH? How frequently are children aged 0-2 years seen? Is group ART follow up offered for adolescents? Are adolescent peers involved in adherence support and defaulter tracing? Differentiated ART delivery for pregnant and breastfeeding women Is PMTCT/ART and ANC integrated? Is a family approach offered postnatally for HIV-positive breastfeeding women and their exposed babies? Differentiated ART delivery for key populations Is there a healthcare worker trained in the medical package for key populations? Are peers involved in treatment literacy and tracing activities for key populations? Are peers involved from drop-in centres? Differentiated ART delivery for patients with high viral load Is there a fagging system to identify who needs a viral load taken? Is there a fagging system to identify who has a VL >1 000 copies/ml?	What are the biggest challenges to accessing ART?	
What maximum refill is given routinely for stable patients? What is the schedule for clinical follow up in the clinic? What is the schedule for counselling follow up? Is there an individual fast-track refill option? Is there a facility-based group refill option? Is there a health centre/CHPS/drop-in centre refill option? Describe the refill options to a group of HCWs. Which options address their and their clients' challenges? Is more than one option warranted? Differentiated ART delivery for children and adolescents Is a family approach offered for children aged 0-5 years and their mothers in MCH? How frequently are children aged 0-2 years seen? How frequently are children aged 2-5 years seen? Is group ART follow up offered for adolescents? Are adolescent peers involved in adherence support and defaulter tracing? Differentiated ART delivery for pregnant and breastfeeding women Is PMTCT/ART and ANC integrated? Is a family approach offered postnatally for HIV-positive breastfeeding women and their exposed babies? Differentiated ART delivery for key populations Is there a healthcare worker trained in the medical package for key populations? Are peers involved in treatment literacy and tracing activities for key populations? Are refills available from drop-in centres? Differentiated ART delivery for patients with high viral load Is there a fagging system to identify who needs a viral load taken? Is there a fagging system to identify who has a VL >1 000 copies/ml?		
What is the schedule for clinical follow up in the clinic? What is the schedule for counselling follow up? Is there an individual fast-track refill option? Is there a facility-based group refill option? Is there a health centre/CHPS/drop-in centre refill option? Describe the refill options to a group of HCWs. Which options address their and their clients' challenges? Is more than one option warranted? Differentiated ART delivery for children and adolescents Is a family approach offered for children aged 0-5 years and their mothers in MCH? How frequently are children aged 0-2 years seen? How frequently are children aged 2-5 years seen? Is group ART follow up offered for adolescents? Are adolescent peers involved in adherence support and defaulter tracing? Differentiated ART delivery for pregnant and breastfeeding women Is PMTCT/ART and ANC integrated? Is a family approach offered postnatally for HIV-positive breastfeeding women and their exposed babies? Differentiated ART delivery for key populations Is there a healthcare worker trained in the medical package for key populations? Are peers involved in treatment literacy and tracing activities for key populations? Are refills available from drop-in centres? Differentiated ART delivery for patients with high viral load Is there a fagging system to identify who needs a viral load taken? Is there a fagging system to identify who needs a viral load taken?	Differentiated ART delivery for stable clients	
What is the schedule for counselling follow up? Is there an individual fast-track refill option? Is there a facility-based group refill option? Is there a health centre/CHPS/drop-in centre refill option? Describe the refill options to a group of HCWs. Which options address their and their clients' challenges? Is more than one option warranted? Differentiated ART delivery for children and adolescents Is a family approach offered for children aged 0-5 years and their mothers in MCH? How frequently are children aged 0-2 years seen? Is group ART follow up offered for adolescents? Are adolescent peers involved in adherence support and defaulter tracing? Differentiated ART delivery for pregnant and breastfeeding women Is PMTCT/ART and ANC integrated? Is a family approach offered postnatally for HIV-positive breastfeeding women and their exposed babies? Differentiated ART delivery for key populations Is there a healthcare worker trained in the medical package for key populations? Are peers involved in treatment literacy and tracing activities for key populations? Are refills available from drop-in centres? Differentiated ART delivery for patients with high viral load Is there a fagging system to identify who needs a viral load taken? Is there a fagging system to identify who needs a VL >1 000 copies/ml?	What maximum refill is given routinely for stable patients?	
Is there an individual fast-track refill option? Is there a facility-based group refill option? Is there a health centre/CHPS/drop-in centre refill option? Describe the refill options to a group of HCWs. Which options address their and their clients' challenges? Is more than one option warranted? Differentiated ART delivery for children and adolescents Is a family approach offered for children aged 0-5 years and their mothers in MCH? How frequently are children aged 0-2 years seen? How frequently are children aged 2-5 years seen? Is group ART follow up offered for adolescents? Are adolescent peers involved in adherence support and defaulter tracing? Differentiated ART delivery for pregnant and breastfeeding women Is PMTCT/ART and ANC integrated? Is a family approach offered postnatally for HIV-positive breastfeeding women and their exposed babies? Differentiated ART delivery for key populations Is there a healthcare worker trained in the medical package for key populations? Are peers involved in treatment literacy and tracing activities for key populations? Are refills available from drop-in centres? Differentiated ART delivery for patients with high viral load Is there a fagging system to identify who needs a viral load taken? Is there a fagging system to identify who has a VL >1 000 copies/ml?	What is the schedule for clinical follow up in the clinic?	
Is there a facility-based group refill option? Is there a health centre/CHPS/drop-in centre refill option? Describe the refill options to a group of HCWs. Which options address their and their clients' challenges? Is more than one option warranted? Differentiated ART delivery for children and adolescents Is a family approach offered for children aged 0-5 years and their mothers in MCH? How frequently are children aged 0-2 years seen? How frequently are children aged 2-5 years seen? Is group ART follow up offered for adolescents? Are adolescent peers involved in adherence support and defaulter tracing? Differentiated ART delivery for pregnant and breastfeeding women Is PMTCT/ART and ANC integrated? Is a family approach offered postnatally for HIV-positive breastfeeding women and their exposed babies? Differentiated ART delivery for key populations Is there a healthcare worker trained in the medical package for key populations? Are peers involved in treatment literacy and tracing activities for key populations? Are refills available from drop-in centres? Differentiated ART delivery for patients with high viral load Is there a fagging system to identify who needs a viral load taken? Is there a fagging system to identify who has a VL >1 000 copies/ml?	What is the schedule for counselling follow up?	
Is there a health centre/CHPS/drop-in centre refill option? Describe the refill options to a group of HCWs. Which options address their and their clients' challenges? Is more than one option warranted? Differentiated ART delivery for children and adolescents Is a family approach offered for children aged 0-5 years and their mothers in MCH? How frequently are children aged 0-2 years seen? How frequently are children aged 2-5 years seen? Is group ART follow up offered for adolescents? Are adolescent peers involved in adherence support and defaulter tracing? Differentiated ART delivery for pregnant and breastfeeding women Is PMTCT/ART and ANC integrated? Is a family approach offered postnatally for HIV-positive breastfeeding women and their exposed babies? Differentiated ART delivery for key populations Is there a healthcare worker trained in the medical package for key populations? Are peers involved in treatment literacy and tracing activities for key populations? Are refills available from drop-in centres? Differentiated ART delivery for patients with high viral load Is there a fagging system to identify who needs a viral load taken? Is there a fagging system to identify who needs a VL >1 000 copies/ml?	Is there an individual fast-track refill option?	
Describe the refill options to a group of HCWs. Which options address their and their clients' challenges? Is more than one option warranted? Differentiated ART delivery for children and adolescents Is a family approach offered for children aged 0-5 years and their mothers in MCH? How frequently are children aged 0-2 years seen? How frequently are children aged 2-5 years seen? Is group ART follow up offered for adolescents? Are adolescent peers involved in adherence support and defaulter tracing? Differentiated ART delivery for pregnant and breastfeeding women Is PMTCT/ART and ANC integrated? Is a family approach offered postnatally for HIV-positive breastfeeding women and their exposed babies? Differentiated ART delivery for key populations Is there a healthcare worker trained in the medical package for key populations? Are peers involved in treatment literacy and tracing activities for key populations? Are refills available from drop-in centres? Differentiated ART delivery for patients with high viral load Is there a fagging system to identify who needs a viral load taken? Is there a fagging system to identify who needs a VL >1 000 copies/ml?	Is there a facility-based group refill option?	
their and their clients' challenges? Is more than one option warranted? Differentiated ART delivery for children and adolescents Is a family approach offered for children aged 0-5 years and their mothers in MCH? How frequently are children aged 0-2 years seen? How frequently are children aged 2-5 years seen? Is group ART follow up offered for adolescents? Are adolescent peers involved in adherence support and defaulter tracing? Differentiated ART delivery for pregnant and breastfeeding women Is PMTCT/ART and ANC integrated? Is a family approach offered postnatally for HIV-positive breastfeeding women and their exposed babies? Differentiated ART delivery for key populations Is there a healthcare worker trained in the medical package for key populations? Are peers involved in treatment literacy and tracing activities for key populations? Are refills available from drop-in centres? Differentiated ART delivery for patients with high viral load Is there a fagging system to identify who needs a viral load taken? Is there a fagging system to identify who has a VL >1 000 copies/ml?	Is there a health centre/CHPS/drop-in centre refill option?	
Is a family approach offered for children aged 0-5 years and their mothers in MCH? How frequently are children aged 0-2 years seen? How frequently are children aged 2-5 years seen? Is group ART follow up offered for adolescents? Are adolescent peers involved in adherence support and defaulter tracing? Differentiated ART delivery for pregnant and breastfeeding women Is PMTCT/ART and ANC integrated? Is a family approach offered postnatally for HIV-positive breastfeeding women and their exposed babies? Differentiated ART delivery for key populations Is there a healthcare worker trained in the medical package for key populations? Are peers involved in treatment literacy and tracing activities for key populations? Are refills available from drop-in centres? Differentiated ART delivery for patients with high viral load Is there a fagging system to identify who needs a viral load taken? Is there a fagging system to identify who has a VL >1 000 copies/ml?		
in MCH? How frequently are children aged 0-2 years seen? How frequently are children aged 2-5 years seen? Is group ART follow up offered for adolescents? Are adolescent peers involved in adherence support and defaulter tracing? Differentiated ART delivery for pregnant and breastfeeding women Is PMTCT/ART and ANC integrated? Is a family approach offered postnatally for HIV-positive breastfeeding women and their exposed babies? Differentiated ART delivery for key populations Is there a healthcare worker trained in the medical package for key populations? Are peers involved in treatment literacy and tracing activities for key populations? Are refills available from drop-in centres? Differentiated ART delivery for patients with high viral load Is there a fagging system to identify who needs a viral load taken? Is there a fagging system to identify who has a VL >1 000 copies/ml?	Differentiated ART delivery for children and adolescents	
How frequently are children aged 2-5 years seen? Is group ART follow up offered for adolescents? Are adolescent peers involved in adherence support and defaulter tracing? Differentiated ART delivery for pregnant and breastfeeding women Is PMTCT/ART and ANC integrated? Is a family approach offered postnatally for HIV-positive breastfeeding women and their exposed babies? Differentiated ART delivery for key populations Is there a healthcare worker trained in the medical package for key populations? Are peers involved in treatment literacy and tracing activities for key populations? Are refills available from drop-in centres? Differentiated ART delivery for patients with high viral load Is there a fagging system to identify who needs a viral load taken? Is there a fagging system to identify who has a VL >1 000 copies/ml?		
Is group ART follow up offered for adolescents? Are adolescent peers involved in adherence support and defaulter tracing? Differentiated ART delivery for pregnant and breastfeeding women Is PMTCT/ART and ANC integrated? Is a family approach offered postnatally for HIV-positive breastfeeding women and their exposed babies? Differentiated ART delivery for key populations Is there a healthcare worker trained in the medical package for key populations? Are peers involved in treatment literacy and tracing activities for key populations? Are refills available from drop-in centres? Differentiated ART delivery for patients with high viral load Is there a fagging system to identify who needs a viral load taken? Is there a fagging system to identify who has a VL >1 000 copies/ml?	How frequently are children aged 0-2 years seen?	
Are adolescent peers involved in adherence support and defaulter tracing? Differentiated ART delivery for pregnant and breastfeeding women Is PMTCT/ART and ANC integrated? Is a family approach offered postnatally for HIV-positive breastfeeding women and their exposed babies? Differentiated ART delivery for key populations Is there a healthcare worker trained in the medical package for key populations? Are peers involved in treatment literacy and tracing activities for key populations? Are refills available from drop-in centres? Differentiated ART delivery for patients with high viral load Is there a fagging system to identify who needs a viral load taken? Is there a fagging system to identify who has a VL >1 000 copies/ml?	How frequently are children aged 2-5 years seen?	
tracing? Differentiated ART delivery for pregnant and breastfeeding women Is PMTCT/ART and ANC integrated? Is a family approach offered postnatally for HIV-positive breastfeeding women and their exposed babies? Differentiated ART delivery for key populations Is there a healthcare worker trained in the medical package for key populations? Are peers involved in treatment literacy and tracing activities for key populations? Are refills available from drop-in centres? Differentiated ART delivery for patients with high viral load Is there a fagging system to identify who needs a viral load taken? Is there a fagging system to identify who has a VL >1 000 copies/ml?	Is group ART follow up offered for adolescents?	
Is PMTCT/ART and ANC integrated? Is a family approach offered postnatally for HIV-positive breastfeeding women and their exposed babies? Differentiated ART delivery for key populations Is there a healthcare worker trained in the medical package for key populations? Are peers involved in treatment literacy and tracing activities for key populations? Are refills available from drop-in centres? Differentiated ART delivery for patients with high viral load Is there a fagging system to identify who needs a viral load taken? Is there a fagging system to identify who has a VL >1 000 copies/ml?		
Is a family approach offered postnatally for HIV-positive breastfeeding women and their exposed babies? Differentiated ART delivery for key populations Is there a healthcare worker trained in the medical package for key populations? Are peers involved in treatment literacy and tracing activities for key populations? Are refills available from drop-in centres? Differentiated ART delivery for patients with high viral load Is there a fagging system to identify who needs a viral load taken? Is there a fagging system to identify who has a VL >1 000 copies/ml?		
women and their exposed babies? Differentiated ART delivery for key populations Is there a healthcare worker trained in the medical package for key populations? Are peers involved in treatment literacy and tracing activities for key populations? Are refills available from drop-in centres? Differentiated ART delivery for patients with high viral load Is there a fagging system to identify who needs a viral load taken? Is there a fagging system to identify who has a VL >1 000 copies/ml?	Is PMTCT/ART and ANC integrated?	
Is there a healthcare worker trained in the medical package for key populations? Are peers involved in treatment literacy and tracing activities for key populations? Are refills available from drop-in centres? Differentiated ART delivery for patients with high viral load Is there a fagging system to identify who needs a viral load taken? Is there a fagging system to identify who has a VL >1 000 copies/ml?		
populations? Are peers involved in treatment literacy and tracing activities for key populations? Are refills available from drop-in centres? Differentiated ART delivery for patients with high viral load Is there a fagging system to identify who needs a viral load taken? Is there a fagging system to identify who has a VL >1 000 copies/ml?	Differentiated ART delivery for key populations	
populations? Are refills available from drop-in centres? Differentiated ART delivery for patients with high viral load Is there a fagging system to identify who needs a viral load taken? Is there a fagging system to identify who has a VL >1 000 copies/ml?		
Differentiated ART delivery for patients with high viral load Is there a fagging system to identify who needs a viral load taken? Is there a fagging system to identify who has a VL >1 000 copies/ml?		
Is there a fagging system to identify who needs a viral load taken? Is there a fagging system to identify who has a VL >1 000 copies/ml?	Are refills available from drop-in centres?	
Is there a fagging system to identify who has a VL >1 000 copies/ml?	Differentiated ART delivery for patients with high viral load	
	Is there a fagging system to identify who needs a viral load taken?	
Is enhanced adherence counselling implemented?	Is there a fagging system to identify who has a VL >1 000 copies/ml?	
	Is enhanced adherence counselling implemented?	

M&E tools for differentiated **APPENDIX 2:** ART delivery for stable adults

			acility	group AR1	Facility group ART follow up register	ster				
Facility name:	ame:				Meeting time:					
Group number:	ımber:									
Group member number	ART	Full name	Sex	Date of birth	Mobile	Date ART initiation	Date joined club	Date per- manently left club	Reason left club*	
~				//		/	//	/		_
2				//		/	/	//		_
3				//			/	/		
4				/		//	//	/		_
2				/			/			_
9				/						
7				//			/			
8				/			/			
6				/						
10				//			/	/		
11										
12										
13				//			/			
14				//		//	/			$\overline{}$
15				//			/			
16				//		//	/			
17				//		//	//			_
18				//		//	/	/		
19				/		//	/	/		
20				//		//	/ /	/		
*Reason	*Reason for leaving club: 1. TFO	2. Moved to another club	. Perma	nently retur	3. Permanently returned to clinic care	4. LTFU	5. Died 6. Other	her		-
Club app	Club appointment dates									_
//		//			//		//			
//		//			/ /		//			_
//		//			/ /		//			
//					//		//			
										1

					Monthly	health cei	Monthly health centre/CHPS refill monitoring form	ill monitori	ng form					
Fa	Facility name:													
M	Month of ART collection:													
	To be completed by HCW at HC or CHPS refill site	HCW at HC or	rCHPS	To be comple ART site	To be completed by HCW at ART site	/ at	To be completed by HCW or lay cadre at health centre/CHPS site	ted by HCW	or lay cadre	e at health co	entre/CHPS:	site		
	Full name	ART number	Date of refill	ARV regimen prescribed / quantity	CTX quantity pre- scribed	Date dis- pensed	Pregnant (P) or on family plan- ning (FP)	TB symp- toms* Y/N	sm	ARV tablets remaining	CTX tablets remaining	Comment Date asses and A district	Date assessed and ART distributed	Date of next appt
-			//											
2			//			//								//
က			//											
4														
2			/											//
9			//											//
7														
٥			, ,			,							, ,	,

*TB symptoms: Ask if the member has a current cough of any duration, is losing weight, has night sweats or has had contact with TB patient in last month

.../.../...

10

ω 6

^{**}Alert problems: Ask if the member has any ankle swelling, purfiness of the face, breathlessness, diarrhea for more than 2 weeks, severe headache

APPENDIX 3:

Counselling guidance for choosing a differentiated **ART** option

When you have just started ART, you will be asked to come to the clinic regularly to see your healthcare worker. This is so that we can check that you are well and you are not having any problems with your treatment.

Once your viral load is low (<1 000 copies/ml) and you are well, you will be offered some options for how to collect your drugs in the future. You will need to see the clinician every six months but can collect three-monthly refills (and in some sites, sixmonthly refills) depending on the option you choose.

Describe those options that have been selected for your site:

The first option is where you see the clinician every six months and we give you a three-monthly supply of ART. In between the clinical visits, you can collect your medication directly from the pharmacy. Once a year, you will also have your viral load checked so that we are sure that the drugs are working.

The second option is a group refill. If you would like to meet other people living with HIV and share experiences, this could be a good option. If you would like to know more about what the groups are like, please speak with your healthcare worker or the model of hope representative. Also, if you would like to attend a group meeting as a visitor to see if it could be for you, we can arrange this.

Lastly, we can also arrange for you to receive your ART refill from a health centre, CHPS site, drop-in centre or community pharmacy nearer to where you live or work. If this is more convenient, we can make the referral. In this option, you will receive your ART from that site every three months.

Whatever option you choose, there are some important things to remember:

- You must continue to see your clinician every six months and have a viral load performed every year.
- When you have a health problem, you must always report to the clinic:
- If you have a high viral load

- If you have symptoms of TB, such as coughs, night sweats and weight loss
- If you have a severe headache not relieved by simple pain killers
- If you have diarrhoea that persists for more than one week
- If you are vomiting for more than three days
- If you develop a new rash
- If you develop any swelling of your feet/face or are unable to pass urine (if on TDF)
- If you have severe sleep problems or develop enlarged breasts (if on EFV)
- If you are breathless or dizzy (if on AZT).

If you become pregnant, you should attend the clinic and make an antenatal booking as soon as possible. Plans for follow up for you and the infant will then be discussed.

Appendix 4:

Key messages on viral load

What is the goal of your ARV treatment?

When you take your ARVs every day, they stop your HIV multiplying (making more HIV in your body) and prevent HIV from killing your CD4 cells (the soldiers of your body). Therefore, when taking ARVs, the quantity of HIV in your body will decrease.

How to know if your ART treatment is working?

By doing a viral load test. A viral load test measures the amount of HIV in your blood and is done by drawing blood.

When to have a viral load test?

The frst viral load will be taken at 6 months and then again after 1 year on treatment. After this the viral load will be taken once every year. (Explain to the patient where the blood sample will be taken and the test processed). If there is a problem with your viral load, it is taken again 3 months later. It is your right to know your viral load result! Ask your healthcare worker for the test and for your results.

What does a low or undetectable viral load result mean?

- A low or undetectable viral load is a viral load of less than 1 000 copies/ml. It
 means that you have so little HIV in your blood, it can't be measured. This is
 because the multiplication of the virus has been stopped by the ARV treatment.
 An undetectable viral load in the blood does not mean you no longer have HIV. It
 just means it can't be seen with the tests we have.
- You can compare taking ART to weeding the garden: when you weed the garden
 regularly (or adhere well to ART), there is hardly any weed to be seen (or no HIV
 to be seen your viral load is low or undetectable). But from the moment you
 stop weeding the garden (or stop taking ART), the weed will pop up again (or
 HIV will multiply again). In the same way your viral load is undetectable when you
 adhere well to your treatment.
- A low or undetectable viral load is very good as it means you have your HIV under control. You should continue with your good adherence. You will now be seen less often by the clinician and will be offered easier ways to pick up your drugs.

What does a high viral load result mean?

- You may be facing problems to adhere to your treatment. This is the most common cause for a detectable viral load.
- · By solving your adherence problems early, you can get your viral load to low or undetectable.
- In other cases, you could be adherent but you have already become resistant to your treatment.
- If the viral load is high on two tests (3 months apart) your clinician will discuss whether a new drug regimen is needed for you.

APPENDIX 5: High viral load summary form

Clinician:	Today's Date:
	Patient Sex (ircle one): Female / Male
PATIENT Name:	Age (y/cs):Date of birth:dd/mm/yy
	alth facility that referred the patients for suspect of treatment failur)
Date of ART Initiat	ion: dd/mm/yy Place: Regimen: Regimen:
	ntering the program dircle all that apply): NO / PMTCT / PEP
_	men:Since.when: dd/mm/yy
Drug substitution ((circle one): YES / NO Date:dd/mm/yyPrevious TB treatment (;ircle one): YES / NO
•	cts (<i>circle all that apply</i>): NONE / Lipodystrophy / Anaemia / Lactic acidosis / Neuropathy g / chronic diarrhoea / neurological / others
-	>1 month) (circle one): YES / NO Defaulted (circle one): YES / NO
1st VL result:	
Clinical examin	ation(circle one): STABLE / UNSTABLE / on TB TREATMENT / VERY SICK
Weight (kg):	
Adherence enha	ancementi(cle one): <85% POOR / 85-95% MODERATE / >95% GOOD
1st sessioncircle	one): POOR / MODERATE / GOODounsellor name:
2nd sessiona(rcle	e one): POOR / MODERATE / GOOD Counsellor name:DAT.E: dd/mm/yy
Comments	
3rd session(circle	one): POOR / MODERATE / GOOD Counsellor name:
Comments	
Barriers to adhe	erence
Behavioural:	Disclosure to partner: YES / NO Suspicion of alcohol abuse: YES / NO
Medical:	Side efect: YES / NO
Socioeconomic	:Distance/transport: YES / NO Stigma: YES / NO Work/income: YES / NO
Emotional:	Suspicion of depression: YES / NO
2nd VL result:	Date 2nd VL taken: dd/mm/yy
Date of discussion	of the second line committee <u>.dd/mm/yy</u>
FINAL DECISION	(circle one): START 2nd LINE / CONTINUE 1st LINE / STOP ART
2nd line regimen	Date.initiating second line: dd/mm/yy

APPENDIX 6:

Session guides for high viral load enhanced counselling

Enhanced adherence session 1

Healthcare workers should document their findings in the client care booklet and high viral load form

Timing	Session 1: Date high viral load result received by patient
Duration	Minimum 30 minutes
Mode	Individual

Introduce yourself to the patient

Step 1: Viral load education review

Assess patient's understanding of viral load, high viral load and suppressed viral load. Ask the patient to explain to you what each means. If patient requires more explanation, you can say things like:

- The main job/work of your ARVs is to reduce the HIV in your body to a very small amount.
- We can measure this amount of HIV by taking a blood test that we call a viral load test. If ARV treatment is successful, the amount of HIV in the blood will be very low/small/suppressed, and you will be healthy.
- The reason it is important to take your medication every day is to make sure that treatment is successful and the amount of virus in the blood is low.
- We have noticed that your viral load is going up. This is not something that can be ignored. We have to find the cause, overcome it, and make sure that your viral load becomes suppressed. We are here to help you achieve this.
- Most of the time, the cause for a high viral load is when you sometimes forget to take your medication. Other causes may be due to you having been infected with a resistant virus.
- Learning to take these medicines is complex, but very possible. Just like learning anything new, it can be overwhelming at first and may take a lot of effort, but with practice, can become part of your daily routine.

Step 2: Discuss the patient's reason/explanation for his or her high viral load

Sometimes the patient already knows why his/her viral load is going up. Here, you can give them a chance to give their own explanation. Often, they will tell you at this point that they are struggling with their adherence.

If they really don't know why their viral load is high, you can say:

We notice that when people sometimes forget to take their ARVs every day, it gives the virus a chance to multiply. Do you think that you sometimes forget?

Make a short note of the patient's explanation. Then move on to the next step.

Step 3: Review time the medication is taken (dosing times) & create a medication schedule

This step is to review the time that the patient has chosen to take their ARV doses. Establish what the patient is doing and where they are at the time they have chosen. For example, if the patient has chosen 9pm, but is already asleep in bed by 9pm, then that is not a good dosing time.

Establish with the patient whether the time they are meant to take their medication is appropriate or whether the time is a problem. The client should choose a time that is appropriate for them.

If the set time is a problem, then determine a new, more appropriate time with the patient based on their schedule. Remind them that the time chosen is just a suggestion; medicines should always be taken on time, the same time each day. Write down the new medication schedule in the counsellor's notes and in their patient-held record.

In case of a missed dose, for a once-daily treatment regimen, the replacement dose should be taken immediately if the time lapse is within 12 hours. If the time lapse is more than 12 hours, do not take the dose. The next dose should be taken as per the regular schedule.

In case of a missed dose, for twice-daily regimens, the replacement dose should be taken immediately if the lapse time is within six hours. If time lapse is more than six hours, do not take the dose. The next dose should be taken as per regular schedule (per WHO client information, July 2016).

Other reminders that may be used include a cell phone alarm, a specific TV programme or radio programme, or taking the medication with meals.

Step 4: Plan for storing medications

Help the patient identify where at home they are going to keep their medications. If they are afraid of people seeing or finding the medication, then brainstorm a good place to keep them.

Storage place:	
----------------	--

Deciding on where to keep extra or emergency doses

Keeping an extra supply of tablets in specific places is always helpful in emergencies.

Help the patient identify where they can keep an extra supply of medication in case they don't get home in time to take their medication This could be: handbag, locker at work, backpack, jacket pocket, briefcase, car, etc. Ideally this supply should be kept at room temperature and out of direct heat or sunlight.

Emergency stock should be refilled every week. The intention is to ensure that emergency stock is not stored beyond its expiration date or stored for prolonged periods in less favourable conditions.

Extra/emergency supply will be carried in:	

Step 5: Motivation cards

This step can help patients learn strategies for remembering to take medications and for thinking helpful thoughts each time they look at their tablets. It is especially helpful for patients who have treatment fatigue, are depressed, or are stigmatizing themselves.

Introduce the patient to the notecard idea. Ask the patient to think of their own personal goals/dreams for their future. What are the three most important things they still want to achieve in their future?

Have them write it in their own language on a notecard or piece of paper:

For example: "I want to see my children grow up "I want to be healthy for my job".

Ask the patient if they think that their ARVs can help them achieve these goals for the future? The answer will be "yes" because ARVs will prolong life.

day, preferably right before they take their medication. This will associate taking ARVs with the positive things they want for their future.
Top 3 goals for the future:
Do you think that your ARVs can help you achieve your goals for the future?
Step 6: Discuss patient's support system Has the patient disclosed his or her status to any family, friends or co-workers?
You can ask the patient:
Do you have any people in your life who you can talk to about your HIV and ARVs?
Suggest to the patient that they enlist the support of their family, friends and coworkers in reminding them to take their medication if they have not already done so.
The members of the patient's support system are:

Encourage the patient to place the notecard or paper where they will read it every

Step 7: Planning to improve adherence in patients who are using alcohol and substances

The use of alcohol and illicit drugs has been shown to contribute to poor adherence to ARVs. While trying to address the use of these substances, we must support you to take your ARVs.

In the past, the message given to patients was that they shouldn't mix ARVs with alcohol or drugs; the result was often that some patients decided not to take their ARVs on the day that they used alcohol or drugs. Alcohol use should be discouraged and the client should be supported to stop abusing alcohol or drugs, but in the meantime, we want to help them to adhere to ARVs while using alcohol or drugs.

Step 8: Getting to your clinic appointment

This step helps the patient solve problems associated with getting to his or her appointments.

Make a plan for getting to appointments:

- How do you get to your medical appointments?
- What would you do if your usual way of getting to your appointments was not an option (for example, public transport not working, or it was raining when you usually walk)?

•	How do you usually get to the clinic?
•	Back-up plan:

If they are not able to come on their appointment date, remind the patient that if they are unable to make their appointment, they must make sure that they go to the clinic the next day, BEFORE they run out of medication.

Step 9: Review plans for way forward

- Briefly summarize plans made above.
- Identify the steps that the patient needs to complete at home before your next visit, such as placing emergency doses in their handbags, and their new dosing time.

Plan a way forward

- Inform the patient that they will be seen after one month.
- VL will be repeated after three months.
- VL results will be reviewed together and a way forward will be discussed.

Enhanced adherence Counselling session 2

Timing	Session 2: One month after 1st EAC
Duration	Approximately 10 minutes
Mode	Individual
Tools	EAC session guide

SESSION 2 (to be done the following month)

Step 1: Identify any difficulties with plans, & problem solve any new issues

- Review action plan from previous session, for example, motivation card and emergency doses.
- Ask the patient if he/she thinks that adherence has improved in the past month.
 Enquire in a friendly way if any doses have been missed.
- If the patient has experienced any difficulties implementing the plans, brainstorm solutions to the identified problem.
- Use problem-solving skills to address any new issues that may have come up in the past month.

Step 2: How to learn from mistakes

- This step may help clients prepare to recover from missing doses, which, in the long run, is likely to occur.
- If a mistake occurs, the best choice is to return to one's adherence programme as soon as possible instead of acting on hopeless thoughts and giving up.
- Identifying what led to the mistake can provide important information that can help avoid future mistakes.
- It should be stressed that mistakes are normal and not a big problem. They only become a big problem when they lead to giving up.
- In case of a missed dose, for a once-daily treatment regimen, the replacement dose should be taken immediately if the time lapse is less than 12 hours. If the time lapse is more than 12 hours, do not take the dose. The next dose should be taken as per the regular schedule.

- In case of a missed dose, for a twice-daily regimen, the replacement dose should be taken immediately if the lapse time is less than six hours. If the time lapse is more than six hours, do not take the dose. The next dose should be taken as per the regular schedule (per WHO client information, July 2016).
- It is important to tell the patient that they must not beat themselves up if they
 miss a dose. They must tell themselves that they are only human and that
 mistakes happen, but that they must return to their medication schedule as soon
 as possible. If they continue to have many mistakes, then the patient must speak
 to their medical team as soon as possible.

 Make a plan with the patient 	N	Make	а	plan	with	the	patien
--	---	------	---	------	------	-----	--------

What can you learn from a mistake that will help you avoid another in the future	•	Positive thoughts you can think after you made a mistake
	•	

Step 3: Check your notes to see whether the patient has been referred to other services – if not, skip this step

- This includes referrals to psychology services, substance abuse groups and social services.
- Ask patient if they attended the appointment.

Step 4: Preparing for travel

- Holidays are always a risk for poor adherence or default of treatment. Encourage
 patient to plan for holidays, to make sure that they have enough medication on
 hand before they leave town, and to remember to pack it.
- Make sure that all relevant information is on the client-held card clinic phone number, patient's current regimen and doses, latest CD4 and VL, etc.
- Explain to them that if they are ever away from home and they run out of medication, they must go to the closest ART clinic and show their client-held card. Hopefully, that clinic can help them access medication.
- As back up, have the patient programme their local clinic phone number and unique ART number into their phone. This way, they have it on their phone in case they lose their patient notebook.

Save on phone:

Oa	ve on phone.
•	Clinic number

• My ART number ______

 Identify where the patient usually travels to and ask if they know where the closest ARV clinic is.

Step 5: Review plans

- · Give two-month supply of ART.
- If additional EAC sessions are needed, schedule appointment earlier.
- Repeat viral load should still be taken three months after result was given.

NOTES

NOTES



